

Annual Report 2022/23



# Five-Year Financial Summary

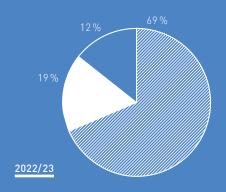
(CHF million)	2022/23	2021/22	2020/21	2019/20	2018/19
	222.0				
Bookings	229.8	232.1	156.6	153.0	155.2
Order backlog	95.3	80.2	34.3	28.2	25.6
Revenue from sale of goods	209.6	183.4	148.2	148.5	155.0
Gross profit	109.5	98.6	79.6	79.6	82.8
EBITDA	44.9	36.9	23.2	16.9	18.7
EBIT	39.3	31.0		10.8	15.2
Profit before income tax	38.8		16.4		15.1
Net profit for the year	28.2	22.0	12.1		10.7
Depreciation and amortization	5.6	5.9	5.9		
Additions to property, plant and equipment and	0.0				
intangible assets	3.2	2.6	4.0	3.9	3.6
Additions to right-of-use assets	1.9			9.0	
Trade receivables	35.8	31.2	27.3	26.7	29.0
Inventories	43.3	34.0	28.1	23.9	29.7
Net working capital	64.2	32.4	26.9	28.4	35.7
Current assets	158.2	141.3	125.0	102.8	112.6
Property, plant and equipment	8.7	8.6	9.8		
Right-of-use-assets	6.0		8.4		
Intangible assets	8.1	8.6	8.2		
Net cash position	49.2	66.8	62.5	46.0	47.8
Fixed deposits	15.5				
Current liabilities	44.8	42.1	35.7	28.5	29.0
Non-current liabilities	8.7	10.8	13.9	12.8	
Total equity attributable to the owners of					
Carlo Gavazzi Holding AG	131.9	116.2	106.2	90.3	97.5
Total liabilities and equity	185.3	169.1	155.7	131.6	135.8
ROE (Return on equity)	21.4%	19.0%	11.4%		11.0%
Number of employees (average)	1 103	1 056	1 033	1 088	1 126

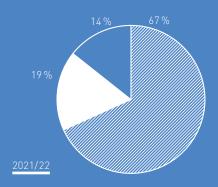
Alternative Performance Measures (APM)
Definitions for all APM are included on our website available at:
www.carlogavazzi.com/en/investors/alternative-performance-measures.html

# At a Glance

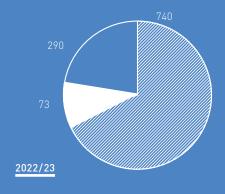
(CHF million)	2022/23	2021/22	%
Bookings	229.8	232.1	
Revenue from sale of goods	209.6	183.4	14.3
EBITDA	44.9	36.9	21.7
EBIT	39.3	31.0	26.8
Net profit for the year	28.2	22.0	28.2
Total equity attributable to the owners of Carlo Gavazzi Holding AG	131.9	116.2	13.5
ROE	21.4%	19.0 %	

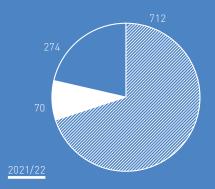
# Revenue distribution by geographical region





# Distribution of employees by geographical region





- ∅ EMEA
- AMERICAS
- O ASIA-PACIFIC

# Annual Report 2022/23

# Annual Report 2022/23

# Index

# Corporate

Letter to the Shareholders — 7
Review of Operations — 10
Reconciliation of APM — 11
Group Profile —12
Our Strategy — 13
Global Presence —14

# **Corporate Governance** – 17

# **Compensation Report** – 35

# **Consolidated Financial Statements**

Statements of Comprehensive Income -46 Balance Sheets -47 Statements of Changes in Equity -48 Statements of Cash Flows -49 Notes to the Consolidated Financial Statements -50 Report of the Statutory Auditor -80

# **Financial Statements**

Statements of Income -86Balance Sheets -87Statements of Changes in Available Earnings and Reserves -88Notes to the Financial Statements -89Report of the Statutory Auditor -91

Group Companies — 95

Carlo Gavazzi is an international group active in designing, manufacturing and marketing electronic equipment targeted at the global markets of industrial and building automation.

# Corporate

Corporate

# Letter to the Shareholders

#### Dear Shareholders,

As a result of the recovery from the effects of the pandemic, Carlo Gavazzi achieved a strong result in the 2022/23 business year, despite the negative consequences of the war in Ukraine, continued strong inflation, increasing interest rates and the negative consequences for the global economy. Revenue from sale of goods, EBIT and net income grew by double digit rates. The Group's very sound financial position was maintained.

On the back of solid sales in key markets and ongoing launches of new products, the Group's revenue from sale of goods increased by 20.1% in local currency while bookings grew by 4.2%. Revenue from the sale of goods in Swiss Francs grew by 14.3% to CHF 209.6 million (CHF 183.4 million in 2021/22) while bookings decreased by 1.0% to CHF 229.8 million (CHF 232.1 million in 2021/22), resulting in a book-to-bill ratio of 1.1 at March 31, 2023. Bookings were lower in the second half of the year than in the first semester.

Gross profit increased by CHF 10.9 million to CHF 109.5 million (CHF 98.6 million in 2021/22), corresponding to a gross margin of 52.2%. Thanks to continued cost control, operating expenses increased less proportionately than revenue from sale of goods, from CHF 67.7 million in the previous year to CHF 69.8 million, notwithstanding the continuing investments in the business. In addition, the Group continued to invest during the year in the ongoing development of the new ERP system which is expected to be fully rolled out worldwide in the first half of the current business year.

Operating profit (EBIT) increased to CHF 39.3 million, compared to CHF 31.0 million in the previous year (+26.8% versus 2021/22). The EBIT margin increased 1.9 percentage points to 18.8% (16.9% in 2021/22). After considering financial expense of CHF 0.5 million and income taxes of CHF 10.5 million, the Group net profit for the year amounted to CHF 28.2 million (CHF 22.0 million in 2021/22), an increase of 28.2%.

At March 31, 2023, the total equity attributable to the owners of the Group stood at CHF 131.9 million (CHF 116.2 million in 2021/22), giving an equity ratio of 71.2% (2021/22: 68.7%) with a net cash position of CHF 49.2 million. The Board of Directors will propose to the Annual Shareholders' Meeting that the Company pays a dividend of CHF 12.00 per bearer share and CHF 2.40 per registered share for the reporting period.

# Geographical markets

Revenue from sale of goods in local currency grew at double-digit rates across Europe and the Americas but decreased in Asia-Pacific.

In Europe, revenue from sale of goods recorded a strong growth rate at 26.5% versus the previous year thanks to further strengthening of activities in energy efficiency in the Central and Southern European countries and to a good performance in industrial automation in the whole area.

Revenue from sale of goods in the Americas grew by 12.2% compared to the previous year, driven by very good performance in the US and in Mexico with the implementation of effective sales programs across the main strategic industries.

In Asia-Pacific, revenue from sale of goods decreased by 1.1% versus previous year mainly due to manufacturing contraction in the Chinese market following local pandemic policies and increasing trade barriers.

Concerning the geographical distribution, revenue from sale of goods outside Europe reached 31.2%, with the Americas and Asia-Pacific accounting for 19.0% and 12.2%, respectively.

# Markets and products

Controls, the Group's largest product line, performed above the previous year thanks to a very high contribution from energy management products, which grew by more than 50%. This positive trend results from the increase in demand for energy monitoring products such as the EM500 series in the e-mobility and electrification industries. Furthermore, "Internet of Things" (IOT) products increased by more than 16% thanks to the improved penetration of the energy and building efficiency market due to the newly launched UWP 4.0. This monitoring gateway and controller provides an enhanced comprehensive solution for gathering information from meters and sensors, storing data into its secure database and exchanging it with the local Building Management Systems.

Sensors performed slightly above the previous year. A positive contribution came from inductive sensors, which increased by more than 3% versus the previous year mainly due to the new ICF family of products. Developed in the Danish competence center, these sensors have been specifically designed to resist shocks, vibrations and impacts, high and low temperatures and frequent washdown cycles. They are used by strategic OEM manufacturers of conveyor systems, agricultural machines, industrial doors and metal works in general.

Switches grew by more than 24% last year, driven by the solid-state relays RG platform across all markets in industrial automation. The newly launched RL Series further enhances reliability where panel space is restricted and unplanned machine downtime must be avoided. This applies especially for plastic machines as well as food & beverage machines.

### Strategy

The Group's strategy remains centered on developing new and differentiated automated products to accelerate the penetration in specific, increasingly growing industries worldwide.

Furthermore, the Group is focused on continuous improvement of its business model, by embracing excellence and improving its agility to changing market conditions. The main initiatives include new products from engineering interactions with the leading OEMs of our strategic industries,

improved channel and go-to-market strategies, the roll-out of the new global ERP system with enhanced logistics and supply chain alignments, the re-allocation and duplication of production capabilities, and ultimately the enhancement of customer service indicators worldwide.

#### Outlook

In full awareness of the acute geopolitics, inflationary economies and global supply chain issues, Carlo Gavazzi Group believes that its commitment to developing continuous operational excellence and anticipating core market trends will lead the Group to keep performing well in the industrial and building automation markets. As adversity will persist in the foreseeable future, our ability to adapt to changing conditions while increasing our presence in high growth industries will generate a continuous favorable outcome of the Group's results.

As many customers are currently tending to reduce their stocks, Carlo Gavazzi expects incoming orders to slow down somewhat in the short term. The Group therefore does not expect the same growth rate for the current year as in the 2022/23 business year. Nonetheless, increased differentiation and investments in markets that require constant updates into value-innovation will prove beneficial to maintain positive sales growth rates during the next three to five years term. In an increasingly complex world, Carlo Gavazzi intends to accelerate investments to fulfil customer requirements and to further develop our product offering and processes.

# Acknowledgements

Carlo Gavazzi is well positioned in terms of financial stability, focused strategy, innovative technology and long-term relationships with our very broad customer base. We are grateful to have a dedicated team that is willing and able to successfully defend and further expand our global market position. We would like to thank our employees for their untiring commitment, our customers and business partners for their loyalty to Carlo Gavazzi, as well as our shareholders for their continued trust in the management and the Board of Directors.

Daniel Hirschi Chairman 9

Jean-Marc Théolier Chief Executive Officer

# **Review of Operations**

#### Structure

The Group consists of our traditional core business, Automation Components.

#### Currencies

As the Group operates in more than 20 countries and generates 98.1% of its revenue from sale of goods in currencies other than the Swiss Franc, foreign exchange rate movements are of importance. In the current year, the Euro average rate decreased by 6.9% against the Swiss Franc. The negative currency effect for the Group for the year in local currencies amounted to 4.8% on bookings and revenue from sale of goods.

# Bookings and backlog

Consolidated bookings decreased by CHF 2.3 million or 1.0 % from CHF 232.1 million to CHF 229.8 million. Bookings exceeded operating revenue by CHF 20.2 million for a book-to-bill ratio of 1.1. Group order backlog at year-end amounted to CHF 95.3 million or 45.5 % of operating revenue, corresponding to revenue of five months.

# Revenue and gross profit margin

Revenue from the sale of goods increased by CHF 26.2 million or 14.3 % from CHF 183.4 million to CHF 209.6 million while the gross profit margin reduced from 53.7 % to 52.2 %.

# Operating expenses

Thanks to continued cost control, operating expenses increased less proportionately than revenue from sale of goods by CHF 2.1 million from CHF 67.7 million to CHF 69.8 million. Operating expenses consist of R&D and selling, general and

administrative expenses (SG&A). R&D expenses decreased by CHF 0.4 million from CHF 7.8 million to CHF 7.4 million, whereas SG&A expenses increased by CHF 2.5 million from CHF 59.9 million to CHF 62.4 million. During the year, the Group invested a further CHF 1.3 million in the development of the new ERP system which went live for Europe in December 2021.

#### **EBIT**

EBIT increased by CHF 8.3 million or 26.8 % from CHF 31.0 million to CHF 39.3 million. As a percentage of operating revenue, EBIT amounted to 18.8 % compared with 16.9 % in the previous year.

Net financial income (expense) amounted to an expense of CHF 0.5 million for exchange losses of CHF 0.3 million and interest expense for lease liabilities of CHF 0.2 million under the IFRS 16 Accounting Standard. Income tax expense amounted to CHF 10.5 million.

# Net profit for the year

Net profit for the year increased by CHF 6.2 million or 28.2% from CHF 22.0 million to CHF 28.2 million resulting in earnings per bearer share of CHF 39.71, compared with CHF 31.00 in the previous year. Return on equity amounted to 21.4% compared with 19.0% in the previous year.

## Balance sheet

Trade receivables increased by CHF 4.6 million from CHF 31.2 million to CHF 35.8 million, corresponding to a collection period of 61 days, compared with 60 days in the previous year. Inventories increased by CHF 9.3 million from CHF 34.0 million to CHF 43.3 million, corresponding to a turnover rate of 2.3. Net working capital increased by CHF 31.8 million from 32.4 million to CHF 64.2 million, mainly due to

investing CHF 15.5 million in fixed deposits. The net cash position during the year decreased by CHF 17.6 million to CHF 49.2 million, compared with CHF 66.8 million in the previous year. Capital expenditure amounted to CHF 3.2 million, compared with CHF 2.6 million in the previous year.

Total equity attributable to the owners of the Group increased from CHF 116.2 million to CHF 131.9 million or 71.2% of total assets, after net profit for the year of CHF 28.2 million, a translation loss of CHF 4.3 million, dividend payments of CHF 8.5 million and actuarial gains on employee benefit obligations of CHF 0.3 million.

# Reconciliation of APM

APM		2022/2	3	2021/22	2
Definition		CHF million	Page	CHF million	Page
Book-to-bill ratio					
Bookings	A	229.8	Cover	232.1	Cover
Revenue from sale of goods	В	209.6	46	183.4	42
Book-to-bill ratio (A / B)		1.10	7	1.27	7
EBITDA					
EBIT	С	39.3	46	31.0	42
Depreciation and amortization	D	5.6	49	5.9	45
EBITDA (C + D)		44.9	Cover	36.9	Cover
Equity ratio					
Total equity attributable to owners of					
Carlo Gavazzi Holding AG	E	131.9	47	116.2	43
Total assets	F	185.3	47	169.1	43
Equity ratio (E / F)		71.2%	7	68.7 %	7
Net cash position					
Cash and cash equivalents	G	49.2	47	66.8	43
Borrowings	Н	0.0	47	0.0	43
Net cash position (G - H)		49.2	Cover	66.8	Cover
Net working capital (NWC)					
Total current assets	I	158.2	47	141.3	43
Cash and cash equivalents	J	49.2	47	66.8	43
Total current liabilities	K	44.8	47	42.1	43
Borrowings	L	0.0	47	0.0	43
NWC (I - J - K + L)		64.2	Cover	32.4	Cover
ROE (Return on equity)					
Net profit for the year	M	28.2	46	22.0	42
Total equity attributable to owners of					
Carlo Gavazzi Holding AG	N	131.9	47	116.2	43
Return on equity (M / N)		21.4 %	Cover	19.0 %	Cover

# **Group Profile**

#### Our mission

Carlo Gavazzi is an international group active in designing, manufacturing and marketing state-of-the-art components for the building and industrial automation sectors.

#### Our structure

Under the umbrella of a publicly quoted holding company, headquartered in Steinhausen, Switzerland, Carlo Gavazzi operates its core business, Automation Components. It is the function of the holding company to ensure planning and development of the Group's business portfolio, choose a coherent set of strategies and objectives, monitor their implementation and the efficiency of the corresponding management tools and processes, select the upper-level management, manage corporate finance, tax planning, management information systems, communication and investor relations. Automation Components operates within the framework of defined strategies and objectives; it is responsible for research and development, manufacturing, quality, marketing and sales, human resources, logistics, finance and control. The Group CEO leads the Company in line with Carlo Gavazzi Holding's objectives.

# Our objectives

To provide our customers with technologically innovative, high quality and competitive solutions consistent with their requirements and expectations.

To create an environment conducive to our employees' professional and personal development.

To obtain a fair and equitable return for our shareholders through sustained development of our core activities.

# Our principles

To create added value for our customers with our products and services in order to strengthen their market positions and establish long-term partnerships.

To adapt structures and processes to market needs and delegate responsibility.

To promote an environment conducive to mutual respect and cooperation.

To mark clear leadership and integrity by doing what we say.

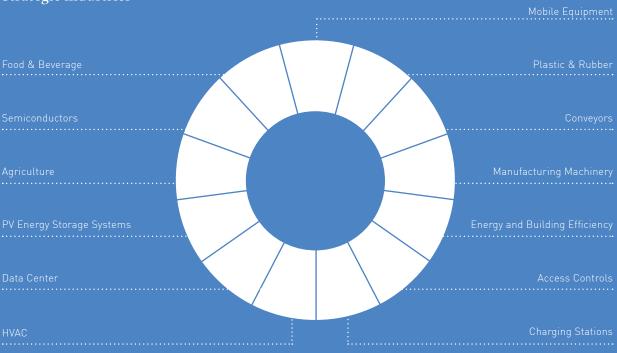
#### Our core activities

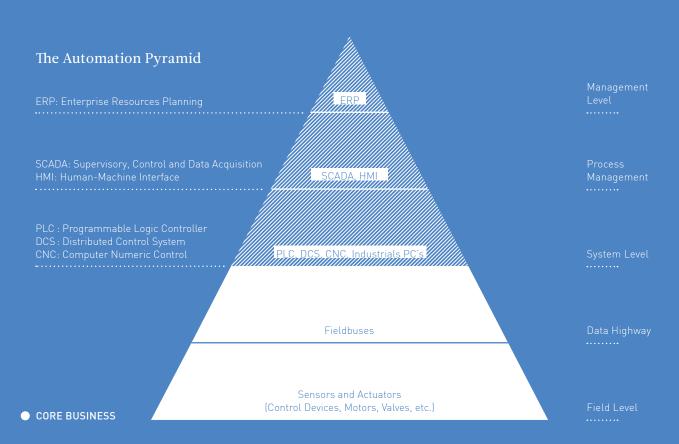
Automation Components designs and manufactures electronic control components for the global building and industrial automation markets in its ISO 9001 certified factories in Italy, Lithuania, Malta and China. The products (sensors, monitoring relays, timers, energy management systems, solid-state-relays, electronic motor controllers, safety devices and fieldbus systems) provide automation solutions for the industrial and building automation markets. Typical customers are original equipment manufacturers of plastic-injection molding machines, agriculture machines, food & beverage production, conveying equipment, door and entrance control systems, charging stations as well as heating, ventilation, air conditioning devices and manufacturing machinery. System integrators and distributors are other effective channels to the market. The products are marketed across Europe, North America and Asia-Pacific through a network of 23 own sales companies and around 60 independent national distributors.

# Our Strategy

Solution-packages for the strategic industries

# Strategic Industries







- ▼ SALES AND MARKETING
- \* INDEPENDENT DISTRIBUTORS

- 4 Sales companies
- 4 Area managers



- 3 R&D competence centers
- 3 Manufacturing facilities
- 1 Logistic center
- 14 Sales companies
- 4 Regional offices

- 1 R&D competence center
- 1 Manufacturing facility
- 1 Logistic center
- 5 Sales companies
- 5 Regional offices



# Corporate Governance

# Carlo Gavazzi Group

Carlo Gavazzi is committed to the principles of good corporate governance. The Carlo Gavazzi Group shows responsibility in dealing with the interests of its various stakeholders, which include shareholders, employees, customers and the public. Sound corporate governance principles help to consolidate and strengthen trust in the Group.

The following representations made by Carlo Gavazzi Holding AG (the "Company", together with its subsidiaries "Carlo Gavazzi Group" or the "Group"), are in accordance with the Directive on Information relating to Corporate Governance (DCG) of SIX Exchange Regulation AG dated January 1, 2023. To the extent not applicable or not material, information required by the directive is not mentioned. The representations also take

into account the Guideline on the Corporate Governance Directive (Guideline DCG) of SIX Exchange Regulation AG, dated January 1, 2023. The information is set out in the order required by the DCG, with subsections being summarized to the extent possible. Carlo Gavazzi Group's financial statements comply with IFRS reporting standards, and in certain sections readers are referred to the financial statements and notes in this annual report.

Major shareholders

## 1. Group structure and shareholders

The operational Group structure is as follows:

# Carlo Gavazzi Holding AG

Board of Directors, Steinhausen CH

#### **Automation Components**

R&D, Sourcing Companies and National Sales Companies

There are no listed companies apart from the Company being listed on SIX Swiss Exchange, Security No. 1100359, ISIN No. CH0011003594 (stock market capitalization CHF 220 320 100 as of March 31, 2023, respectively CHF 198 288 090 as of March 31, 2022). For details regarding non-listed companies, please refer to the Notes to the Consolidated Financial Statements of the Company, note 27 "Subsidiaries", where all consolidated subsidiaries of the Company are listed.

Valeria Gavazzi, Zug (indirectly via	
Barguzin Participation SA, Zug)	73.85 %
Uberta Gavazzi, Zug *	4.95 %

% of voting rights

March 31, 2023

\*) Uberta Gavazzi passed away on April 6, 2023; the shares are currently controlled by Stefano Premoli Trovati, Executor of the Estate of Uberta Gavazzi, Zug.

Reports concerning the disclosure of significant shareholdings made to the Company and to the Disclosure Office of the SIX Swiss Exchange can be viewed via the link to the search facility on the Disclosure Office's publication platform at www.ser-ag.com/en/resources/notifications-market-participants/significant-shareholders.html. No new disclosures were published during the financial year under review.

Apart from the shareholders mentioned above, there are no other major shareholders known to the Group holding more than 3% of the Company's voting rights. No cross-shareholdings exist.

## 2. Capital structure

The fully paid-up share capital of the Company amounts to CHF 10 660 650, divided into 1 600 000 non-listed registered shares with a par value of CHF 3 each (voting shares) and 390 710 bearer shares with a par value of CHF 15 each (common shares), which are listed on the SIX Swiss Exchange. All shares, irrespective of their par value, carry one vote and each share is entitled to dividend payments, the amount of which is determined based on the par value of each such share. Further information on the shares issued by the Company is available at www.carlogavazzi.com/en/investors/shares.html. For further details regarding the share capital of the Company, refer to the Notes to the Financial Statements of the Company, note 3 "Share Capital" as well as to article 6 of the Articles of Association, governing the exclusion of shareholders' subscription rights (the Articles of Association are available at www.carlogavazzi.com/files/media/files/6930b8b2b86 c52483ef5f9ca5828ed9d (German only)). As of March 31, 2023 the Company had no authorized capital and no conditional capital. There were no changes in the share capital, the authorized capital and the conditional capital during the yearly reporting period that ended on March 31, 2023 and the preceding two financial years. The Company has not issued any profit-sharing certificates (Genussscheine) or participation certificates (Partizipationsscheine). There are no restrictions on transferability or registration of bearer shares. With regard to registered shares, the purchaser has to provide to the Company certain information and declare that he purchased the shares in his own name and on his own account ("trustee registration") as further set out in article 5 of the Articles of Association. In accordance with article 14 of the Articles of Association, the limitations on transferability of registered shares as well as the cancellation of privileges can be canceled by the AGM by absolute majority of the votes cast (the Articles of Association are available in German at www.carlogavazzi.com/files/media/files/6930b8b2b8 6c52483ef5f9ca5828ed9d). There are no convertible bonds or options issued by the Company or any of its subsidiaries with respect to the shares of the Company.

www.carlogavazzi.com/files/media/files/6930b8b2b86c52483ef5f9ca5828ed9d

## **Board of Directors**

#### 3. Board of Directors

The Board of Directors currently comprises five members.



CHAIRMAN / NON-EXECUTIVE (FROM JULY 27, 2022) **DANIEL HIRSCHI**Born March 19, 1956 **Swiss national, Biel**First elected 2010, elected until 2023

- Graduated as an engineer in Biel, Switzerland
- Attended AMP/SMP Advanced
   Management Program at Harvard
   Business School
- Developed his professional career during 23 years in Saia Burgess, a Swiss industrial company in the electro mechanical and electronics field
- CEO of Saia Burgess from 2001 until 2006
- Bearer shareholders' representative of Carlo Gavazzi Holding AG from 2010 until 2022



VICE-CHAIRMAN / NON-EXECUTIVE STEFANO PREMOLI TROVATI Born December 1, 1971 Italian national, Zug First elected 2008, elected until 2023

- Graduated in economics and corporate law, Cattolica University, Milan, Italy
- Postgraduate degree in tax law
- Managing Director of Barguzin Participation SA, Luxembourg, from 2009 until 2015
- Managing Director of Barguzin Participation AG, Zug, since 2022
- Member of the Board of Banca del Ceresio SA, Lugano, since 2023
- Held various other board memberships and positions as statutory auditor



DIRECTOR / NON-EXECUTIVE FEDERICO FOGLIA Born April 28, 1969 Swiss national, London First elected 2004, elected until 2023

- Graduated in economics and political sciences, Bocconi University, Milan, Italy
- Held positions with Merrill Lynch, London,
   England, from 1996 until 2000
- Managing Director of Banca del Ceresio,
   Lugano, Switzerland, from 2000 until 2014
- Executive Director, since 2014, and member of the Board of Belgrave Capital Management, London, England, since 2003
- Member of the Board of Ceresio SIM, Milan, Italy, since 2006
- Member of the Boards of Centro Stampa
   Ticino SA, Muzzano, Switzerland, since 2010,
   Società Editrice Corriere del Ticino SA,
   Muzzano, Switzerland, since 2011, and
   Corriere del Ticino Holding SA,
   Muzzano, Switzerland, since 2012
- Member of the Board of Global Selection SGR, Milan, Italy, since 2014
- Member of the Board of Simón I. Patiño Foundation, Geneva, Switzerland, since 2019



Polish and French national, Zug elected until 2023



- Developed her professional career during 15 years in Nestlé
- Deputy Zone Director for Europe, Nestlé Waters from 2000 until 2002
- Director International Finance at France Telecom from 2002 until 2005
- Deputy CFO and CFO at Firmenich,
   Losinger Marazzi, Beldona and other
   companies from 2005 until 2016
- CFO of Landis & Gyr Switzerland AG from 2016 until 2022
- Director Accounting, Reporting and Treasury at Smartenergy Group since 2022
- Bearer shareholders' representative of Carlo Gavazzi Holding AG since July 2022



DIRECTOR / NON-EXECUTIVE

VITTORIO ROSSI

Born May 8, 1958

Italian national, Borgo Ticino, Italy
First elected 2022,
elected until 2023

- Graduated in electrical engineering, Politecnico of Milan, Italy
- Held various management positions with the Siemens Group in Germany, Italy and USA from 1985 until 2002
- CEO of Siemens SpA, Milan, Italy, from 2002 until 2005
- CEO of Gewiss SpA, Bergamo, Italy, from 2005 until 2007
- CEO of Carlo Gavazzi Automation Components from June 2009 until July 2022



SECRETARY TO THE BOARD RAOUL BUSSMANN Swiss national, Zug

- University of Zurich, Doctorate in jurisprudence
- Legal Counsel and member of the Corporate Legal Staff of Sulzer Brothers Limited, Winterthur, Switzerland, from 1981 until 1986
- General Counsel and head of the Corporate Legal Staff of Landis & Gyr AG, Zug, Switzerland, from 1986 until 1991
- Attorney at Law and Notary in Zug,
   Switzerland, since 1991 and partner at the law firm Stadlin Advokatur
   Notariat in Zug, Switzerland,
   from 1998 until 2016
- Partner at the law firm Kaiser
   Odermatt & Partner, Zug,
   Switzerland, since 2016
- Secretary to the Board of Directors of Carlo Gavazzi Holding AG since July 2009



FORMER MEMBER

VALERIA GAVAZZI

Born August 2, 1974

Swiss and Italian national, Zug

First elected 2009,
elected until 2022

- Graduated in economics and business administration,
   IGS, Paris, France
- Managing Director of Barguzin Consultancy GmbH from 2004 until 2009
- Chairman of Carlo Gavazzi
   Holding AG from July 2009
   until July 2022
- Managing Director of Barguzin Participation SA, Zug, from 2015 until 2022

Valeria Gavazzi is no longer a member of the Board of Directors as per July 26, 2022.

# Executive Management and independence of the Board of Directors

None of the members of the Board of Directors have served in the Executive Management of the Company or of any of its direct or indirect subsidiaries in the three financial years preceding the period under review, except for Vittorio Rossi who was CEO of Automation Components until July 26, 2022. Valeria Gavazzi (until July 26, 2022) and Stefano Premoli Trovati have served on the Boards of Directors of direct or indirect subsidiaries of the Company. Valeria Gavazzi is a significant shareholder of the Company.

For additional information on members of the Board of Directors and "Related Party Transactions" refer to note 25 "Related party transactions" to the Consolidated Financial Statements of Carlo Gavazzi Holding AG, note 4 "Significant shareholders and their shareholdings" to the Financial Statements of Carlo Gavazzi Holding AG, section 1 of this report concerning the disclosure of significant shareholdings as well as to section 2 "Remuneration expense" to the compensation report.

# Restrictions on positions outside the Carlo Gavazzi Group

According to article 28 of the Articles of Association (the Articles of Association are available in German at www.carlogavazzi.com/files/media/files/693 0b8b2b86c52483ef5f9ca5828ed9d), a member of the Board of Directors may hold up to twenty additional mandates as a member of the highest-level governing or administrative body of companies outside the Carlo Gavazzi Group, five thereof in listed companies. Mandates with associated companies outside the Carlo Gavazzi Group are deemed to be a single mandate, as long as not more than ten mandates are being held within such a group of associated companies.

### Election, terms of office and internal organization

The Board of Directors of the Company comprises at least three members. They are elected by the AGM on an individual basis for a term of one year. Re-election is permitted. There is no limit to the terms of office. The statutory age limit is 70 years. The Chairman is elected annually by the AGM. Re-election is permitted. The Articles of Association including the relevant article 16 are available in German on the Group's website at www.carlogavazzi.com/files/media/files/6930b8b2b8 6c52483ef5f9ca5828ed9d.

# Areas of responsibility – Board of Directors

The Board of Directors establishes the strategic, accounting, organizational and financing policies to be followed by the Group. It supervises, controls and advises the Group's management. The Board of Directors has put in place reporting and controlling processes to ensure it has sufficient information to make appropriate decisions. The Board of Directors regularly reviews the operational and financial results and approves budgets as well as consolidated financial statements. The Board of Directors appoints the Group's executive officers. Within the limits of the law and with the exception of those competencies that are reserved to the Board of Directors or delegated otherwise, the Board of Directors delegates to the CEO the overall management of the industrial and commercial activities of the Group and the conduct of the day-today business of the various companies belonging to the Group. On a regular basis, the CFO reports the financial results and forecasts to the Board of Directors, whereas the CEO regularly reports to the Board of Directors regarding industrial and commercial business activity. The Board of Directors has established an Audit Committee (the "AC") and the Compensation Committee (the "CC" - whose members are elected by the AGM) to carry out certain duties as set out below. Further, as a means to exercise supervision over Automation

Components, the Board of Directors has established the Strategic Management Board (the "SMB").

The SMB regularly reports to the Board of Directors with respect to its supervision activities of Automation Components and submits for approval to the Board of Directors the strategies of the Group. Other members of management report to the Board of Directors as necessary. The Board of Directors has a quorum when the majority of its members are present. Its decisions are taken by a simple majority of the attending members. In case of a tied vote, the Chairman has the casting vote.

The Board of Directors holds a minimum of four meetings per year including a strategy review meeting and a budget meeting in November and March, respectively. The meetings of the Board of Directors usually last for a whole day. The CEO attends these meetings as required. The CFO regularly assists the Chairman in the presentation and discussion of the financial results. In the reporting period, the Board of Directors held four full-day meetings including one strategy review meeting and one budget meeting and held four conference calls. The CFO attended all of the four full-day meetings in an advisory capacity. The attendance of the Group CEO at the meetings in an advisory capacity was related to business operations and on average lasted for approximately half a day. No members of the Executive Management took part in the conference calls. No external consultants attended the meetings and the conference calls.

#### Audit Committee (AC)

The prime function of the Audit Committee is to assist the Board of Directors in fulfilling its supervisory responsibilities. It evaluates the independence and effectiveness of external auditors, approves auditing services to be performed by the external auditors and their related fees, evaluates business risks, assesses the quality of financial accounting and reporting, evaluates scope and overall audit plans, reviews audit results and monitors compliance with specific laws and

regulations governing the financial statements. The Audit Committee may ask any questions at all times when deemed necessary and may have direct contact with the Group's auditors and other professional organizations. The Audit Committee is acting in an advisory capacity and its proposals are subject to the approval of the entire Board of Directors. During the financial year 2022/23, the Audit Committee consisted of Yolanta de Cacqueray [Chairman]. Stefano Premoli Trovati and Vittorio Rossi. The Audit Committee meets as often as business requires. In the reporting period, the Audit Committee held two meetings, each with the participation of the Group's auditors. The CFO in an advisory capacity attended both meetings in full. No external consultants or other members of the Executive Management attended the meetings. On average, the meetings lasted for approximately half a day.

## Compensation Committee (CC)

The Compensation Committee comprises of at least two members, each elected by the AGM for a one-year term. Re-election is permitted. The prime function of the Compensation Committee is to assist the Board of Directors in preparing and proposing to the Board of Directors compensation guidelines in line with the overall strategy. It prepares and proposes to the Board of Directors the compensation levels for the Board of Directors and its Committees. In addition, it prepares and proposes to the Board of Directors the terms of employment of the Chairman, the Vice-Chairman of the Board of Directors and of the Executive Management. It also prepares and proposes to the Board of Directors a compensation policy for the Group (including Automation Components) that fairly rewards performance and effectively attracts and retains the human resources necessary to successfully lead and manage the unit. The Compensation Committee prepares, monitors and proposes to the Board of Directors compensation plans including any modifications to such plans for executives reporting to the Board of Directors or to the Chairman of the Board of Directors, including

Automation Components' first-line managers. Upon request of the Board of Directors, it prepares and proposes to the Board of Directors long-term incentive plans.

In the financial year 2022/23, the Compensation Committee consisted of Stefano Premoli Trovati (Chairman), Yolanta de Cacqueray and Federico Foglia. The Compensation Committee meets as often as business requires. In the reporting period, the Compensation Committee met three times. No external consultants or members of the Executive Management attended the meetings. On average, the meetings lasted for approximately two hours.

According to article 8(4) of the Articles of Association (the Articles of Association are available in German at www.carlogavazzi.com/files/media/files/6930b8b2b86c52483ef5f9ca5828ed9d), the compensation of the Board of Directors and the Executive Management has to be approved by the AGM.

# Strategic Management Board (SMB)

The SMB develops and submits for approval to the Board of Directors the strategies of the Group. Further, the SMB supervises the business. In these functions, the SMB, inter alia, reviews the accounts of Automation Components and the consolidated accounts of the Group, manages budget deviations and takes the necessary corrective actions.

The SMB develops and discusses strategic opportunities, coordination requirements and common services. The SMB further develops and discusses policies, procedures and regulations and drives special projects. It develops and discusses sales and procurement synergies and develops marketing, finance, personnel and IT policies.

In the financial year 2022/23, the SMB consisted of Daniel Hirschi (Chairman), Stefano Premoli Trovati, Vittorio Rossi (CEO Automation Components until July 25, 2022), Jean-Marc Théolier (CEO from July 26, 2022), Anthony M. Goldstein (CFO until

October 31, 2022) and Tobias Bissig (CFO from November 1, 2022). The SMB meets as often as business requires. In the reporting period, the SMB met eight times. On average, the meetings lasted between two hours to a full day. The CFO of Automation Components attended all the meetings. No external consultants attended the meetings of the SMB during the reporting period.

# Members of the Committees of the Board of Directors and members of the Board of Directors being members of the SMB

Name	Audit Committee	Compensation Committee	SMB
Daniel Hirschi			*
Stefano Premoli Trovati	▼	*	▼
Yolanta de Cacqueray	*	▼	
Federico Foglia		▼	
Vittorio Rossi	_		

## Reporting to the Board of Directors

**▼** Member

**\*** Chairman

Frequency	Content
Monthly	Key P&L information on  - Automation Components sub-consolidated  - Group consolidated with previous year and budget comparisons
Quarterly	P&L, balance sheets, investments and personnel - Automation Components sub-consolidated - Group consolidated with previous year, budget comparisons and year-end estimate
Semi-annually	Interim reports meeting the requirements of the SIX Swiss Exchange
Annually	All information necessary to establish the annual report governed by IFRS and the rules applicable to companies quoted on the SIX Swiss Exchange

The Board of Directors is regularly informed about the Group's performance according to the latest Management Information System (MIS) reporting for which the CFO is responsible. Furthermore, the annual budget and the strategic plan are subject to approval by the Board of Directors. Ad hoc information is reported to the Board of Directors when deemed necessary. Each year, the Company conducts a risk assessment process. This process is based on bottom-up assessment by the responsible first-line managers of the Group. Risks are rated by impact and probability of occurrence and mitigating measures and operational responsibilities are defined. The risk assessment process is evaluated in a specific committee and identified risks and mitigating actions are reported to the Board of Directors of the Company.

### 4. Executive Management

According to article 29 of the Articles of Association (the Articles of Association are available in German at www.carlogavazzi.com/files/media/files/6930b 8b2b86c52483ef5f9ca5828ed9d), the employment agreements with the members of the Executive Management must either have a fixed term of not more than one year, or an unlimited term with a notice period of not more than twelve months.

# Areas of responsibility - Chief Executive Officer of the Group (CEO)

The CEO of the Group leads the Group's Business as a whole. In his function the CEO reports to the Chairman of the Board of Directors. Operationally responsible for the Group as a whole, he ensures the integration and coordination of the subsidiaries' activities towards the overall achievement of the Group's goals. Within the limits of the law and with the exception of those competencies that are reserved to the Board of Directors or delegated otherwise, the Board of Directors delegates to the

CEO of the Group the overall management of the Group's industrial and commercial activities and the conduct of the day-to-day business of the various companies belonging to it. His main responsibilities are: management of the business, preparation of meetings and proposals for the SMB, execution of decisions of the Board of Directors and the SMB, regular reporting to the Board of Directors and the SMB on business activities and important events, support to the Chairman on matters of M&A as well as organizational developments.

The CEO of the Group can delegate part of his functions to other persons. In particular, it is his task to define responsibilities and competencies for Group management and employees. However, such delegation of duties does not release the CEO from the responsibility of the overall management and results of the Group and the Automation Components business.

# Areas of responsibility - Chief Financial Officer of the Group (CFO)

The CFO is responsible for organizing and supervising all financial aspects of the Group. He implements all decisions of the Board of Directors and of the Audit Committee and is responsible for the flow of information to the Board of Directors regarding all financial matters.

In particular, the CFO's responsibilities include: ensuring a timely and adequate reporting system to the Board of Directors, the SMB and the CEO, including budgets and mid-term projections, organizing and implementing the financial planning, tax planning, organizing and supervising the Group banking relations, assisting the Chairman and the CEO as required in investor relations, representing the Group towards financial institutions, providing for a timely completion of the finance part of the interim and the annual report, both on a consolidated basis for the Group and on a standalone basis for the Company.

The executive management responsibility lies with the CEO and the CFO of the Group. They have the executive management responsibility in their respective roles.



CHIEF EXECUTIVE OFFICER
(FROM JULY 26, 2022)

JEAN-MARC THÉOLIER

Born July 15, 1962

French and United States national

- Master in Business Administration at University Pierre Mendes France,
   Grenoble, France, and BS in Mechanical Engineering at INSA, Lyon, France
- Design Engineer and Business
   Development Manager at Merlin-Gerin, France, from 1982 until 1990
- Global Marketing Director and later
   Americas National Sales Manager at
   Crouzet in France and US, from 1990
   until 2006
- VP Sales then General Manager of Crydom Inc., San Diego, CA, and Dallas, TX, USA, from 2006 until 2015
- Business Unit Director at Sensata
   Technologies and General Manager of
   BEI Kimco, San Diego, CA, USA,
   from 2015 until 2017
- CEO at Pelco Inc., Fresno, CA, USA, from 2017 until 2019
- Global Head of Sales and Marketing,
   Region Head Americas, Carlo Gavazzi
   Group from 2019 until 2022
- CEO Carlo Gavazzi Group since July 2022



CHIEF FINANCIAL OFFICER (FROM NOVEMBER 1, 2022) **TOBIAS BISSIG** Born May 20, 1980 **Swiss national** 

- Master in Business Administration at University of St. Gallen (HSG), Switzerland
- Various controller functions at ABB in Switzerland, the USA, Taiwan and the Middle East, from 2005 until 2011
- Global Business Controller &
   Finance Manager at Education First
   Corporate Language Solutions,
   Lucerne, Switzerland, from 2011
   until 2013
- Various finance leadership positions at Schindler, from 2014 until 2019
- Chief Financial Officer of Schindler UK & Ireland, from 2019 until 2022
- Chief Financial Officer of Carlo Gavazzi Group, since November 2022



EXTERNAL CORPORATE
COMMUNICATIONS
ROLF SCHLÄPFER
Swiss national

- Senior Partner of Hirzel.Neef.Schmid.
   Konsulenten AG, Zurich
- External corporate communications of the Carlo Gavazzi Group since January 1, 2011

Rolf Schläpfer is not a member of the Executive Management and is not an employee of the Group.



CHIEF FINANCIAL OFFICER (CFO)
UNTIL OCTOBER 31, 2022
ANTHONY M. GOLDSTEIN
Born March 11, 1949
Swiss and British national

- Chartered Accountant FCA
- Audit and training manager at Deloitte, Zurich, from 1975 until 1982
- Joined Group in 1982
- Head of Group Reporting
- Group Controller
- Secretary to the Board from 1983 until 2009
- Chief Financial Officer from 2007 to February 2020 and since August 2020 until October 2022
- Member of the Board of Swisscanto
   Collective Foundation of the
   Cantonal Banks from 2014 until 2021
- Member of the Zurich Rental
   Conciliation Authority since 2014
- Elected as a member of the Zurich
   City Parliament in February 2022

Anthony M. Goldstein is no longer a member of the Executive Board as per October 31, 2022.



CEO OF AUTOMATION COMPONENTS
UNTIL JULY 26, 2022
VITTORIO ROSSI
Born May 8, 1958
Italian national

- Graduated in electrical engineering, Politecnico of Milan, Italy
- Held various management positions with the Siemens Group in Germany, Italy and USA from 1985 until 2002
- CEO of Siemens SpA, Milan, Italy, from 2002 until 2005
- CEO of Gewiss SpA, Bergamo, Italy, from 2005 until 2007
- CEO of Carlo Gavazzi Automation
   Components from June 2009 until
   July 2022

Vittorio Rossi is no longer a member of the Executive Board as per July 26, 2022.

### **External Corporate Communications**

The function of Corporate Communications is executed by Rolf Schläpfer of Hirzel.Neef.Schmid. Konsulenten AG, Zurich.

In his function he reports to the Chairman. He is responsible for the elaboration of the Group's communications strategy, for its final definition in close coordination with the Chairman of the Board of Directors and for its implementation.

In particular, this includes: continuous review of the Group's communications activities with the purpose of enhancing or redefining the Group's positioning towards all stakeholders, preparation of the Group's media releases, participation in media conferences, shareholders' meetings and investor meetings, coordination of all main events such as media conferences and AGMs, organization of any other events such as interviews and meetings with the media and the financial community, assistance to the Chairman and other members of the management in the preparation of public statements.

The Group has a consultancy agreement with Hirzel. Neef.Schmid.Konsulenten AG. The agreement provides for a monthly flat fee of CHF 9 000 as compensation for the services rendered and may be terminated at any time with a notice period of one month

# Restrictions on positions outside the Carlo Gavazzi Group

According to article 28 of the Articles of Association (the Articles of Association are available in German at www.carlogavazzi.com/files/media/files/6930 b8b2b86c52483ef5f9ca5828ed9d), a member of the Executive Management may hold up to three additional mandates as a member of the highest-level governing or administrative body of non-listed companies outside the Carlo Gavazzi Group. No additional mandates may be held in listed

companies. Mandates with associated companies outside the Carlo Gavazzi Group are deemed to be a single mandate, as long as not more than ten mandates are being held within such a group of associated companies.

Members of the Executive Management require the prior approval of the Board of Directors, or, if delegated, of the Compensation Committee, to accept positions/employment outside the Carlo Gavazzi Group.

### 5. Compensation

For details relating to the compensation of present and former members of the Board of Directors and of the Executive Management, please refer to the 2022/23 compensation report included in the annual report 2022/23 (available at www.carlogavazzi.com/en/investors/annual-report.html).

Statutory rules regarding the principles of compensation, loans, credits and pension benefits are set out in articles 25 and 30 of the Articles of Association (the Articles of Association are available in German at www.carlogavazzi.com/files/media/files/6930b8b2b86c52483ef5f9ca5828ed9d). The rules regarding approval of the compensation of the Board of Directors and the Executive Management by the AGM are set out in articles 26, 27 and 29 of the Articles of Association. The Articles of Association are available in German at www.carlogavazzi.com/files/media/files/6930b8b2b86c52483ef5f9ca5828ed9d.

# 6. Shareholders' participation rights

There are no restrictions on the use of voting rights by any group of shareholders. Statutory rules for participating at meetings of shareholders do not differ from the applicable legal provisions. The AGM passes its resolutions by absolute majority of the votes cast, to the extent the law or the Articles of Association do not provide otherwise. The Articles of Association do not provide for any resolutions that would require a majority greater than that required by law. Convocation of the meetings of shareholders and rules for adding items to the agenda of the meetings of shareholders, especially rules on deadlines, are in accordance with the applicable legal provisions.

Under the current Articles of Association (the Articles of Association are available in German at www.carlogavazzi.com/files/media/files/6930 b8b2b86c52483ef5f9ca5828ed9d) shareholders representing shares of a par value of CHF 1 000 000 may request items to be included in the agenda. This provision does not yet conform to the respective new mandatory provision under the revised Swiss corporate law that came into force on January 1, 2023 pursuant to which shareholders representing 0.5% of the share capital or votes may request items to be included in the agenda. However, under the transitional provisions of the revised Swiss corporate law an implementation period of two years (until December 31, 2024) applies during which this provision in the Articles of Association remain applicable. The putting on the agenda has to be requested in written form listing the items and the motions. While there is no set deadline, for administrative reasons such request must be submitted to the Company timely prior to the distribution of the AGM invitation.

All shareholders entered into the share register will be admitted to the meetings of shareholders and are entitled to vote. For administrative reasons, no new entries will be made during the ten days preceding a meeting of shareholders. Shareholders who dispose of their shares before a meeting of shareholders are not entitled to vote.

Each shareholder with voting rights may have their shares represented by a proxy that he/she/it has appointed or by the independent proxy. The AGM annually elects the independent proxy, whose term

of office ends at the conclusion of the next AGM. Re-election is permitted. If the Company does not have an independent proxy, the Board of Directors appoints an independent proxy for the next AGM.

The Company enables its shareholders to transfer their votes to the independent proxy by electronic means through the platform Sherpany (www.sherpany.com) for any general meeting. The relevant description of the procedure to register and vote through the platform is sent to shareholders who are registered in the share register upon their request.

# 7. Changes of control and defense measures

There are no statutory rules in existence relating to opting out or opting up in connection with the duty to make an offer. Furthermore, there are no agreements in existence relating to changes of control.

#### 8. Auditors

PricewaterhouseCoopers AG, Zug, have been the group auditors and statutory auditors since 1979. The auditors are elected by the AGM for a period of one year. The lead auditor, Thomas Illi, assumed his mandate in July 2017. In accordance with Swiss law, the lead auditor will rotate every seven years. The next change will be in 2024/25.

The audit fees charged by PricewaterhouseCoopers in 2022/23 amounted to CHF 524 000. For additional services the Group paid PricewaterhouseCoopers the sum of CHF 252 000, representing CHF 19 000 for tax consulting services and CHF 233 000 for other additional services relating mainly to non-audit related coaching and supporting (tax, privacy matters, internal control, ESG) group subsidiaries.

Fees charged in 2022/23 by other audit companies for auditing certain subsidiaries amounted to CHF 138 000.

The Audit Committee reviews annually the scope of the audit, the audit focus areas, the audit plan, as well as the results of the audit including key audit matters and overall assessment. Further, the Audit Committee reviews any questions, comments, or suggestions of the auditors regarding internal control, significant risks and accounting practices and procedures. In addition to the audit reports on the consolidated financial statements and the statutory financial statements of Carlo Gavazzi Holding AG, the auditors prepare annually a detailed report to the Audit Committee and the Board of Directors. The Audit Committee discusses the report and the results of the audit in detail with the auditors. The auditors are also present at meetings of the Audit Committee as required. For the reporting period, the Audit Committee held two meetings with PricewaterhouseCoopers AG.

The Audit Committee regularly evaluates the independence, fees and the effectiveness of the external auditors. The reports and presentations composed by the auditors, the discussions in the meetings, the factual and objective perspectives and the expertise form the basis for the assessment of the Board of Directors regarding the auditors' performance and the fees paid for the audit services provided. The Audit Committee verifies that any additional services of the auditors not relating to the audit services are provided within the independence requirements pursuant to Swiss law. The auditors are required to confirm that their performance of these additional services had no influence on the conduct or outcome of the audits mandated by law.

# 9. Information policy

The Carlo Gavazzi Group has an open information policy and sets as its goal to treat all target groups equally. When the annual results are released, the Group organizes a conference for the media and the investor community to discuss details related to its performance and its business. In addition to the annual report and the interim report, the Group provides the media with information on relevant changes and developments.

Such data can also be obtained from the Group's website at www.carlogavazzi.com/media. The Company's official means of communication is the Swiss Official Gazette of Commerce.

As a company listed on the SIX Swiss Exchange and in line with article 53 et seq. of the Listing Rules dated October 21, 2021 (ad hoc publicity), the Group publishes all information relevant to its share price. In compliance with the Directive on Ad hoc Publicity dated March 10, 2021, the Group offers a service on its website that allows interested parties to receive via e-mail distribution timely notification of potentially price-sensitive facts (www.carlogavazzi. com/registration). In addition, any ad hoc notice will be made available on the Group's website simultaneously. All media releases can be viewed under www.carlogavazzi.com/media.

The financial calendar for the financial year 2023/24 is available inside the back cover of this annual report and can also be viewed on the Group's website under www.carlogavazzi.com/en/investors/financial-calendar.html

Contact for investor relations: Rolf Schläpfer, rolf.schlaepfer@konsulenten.ch, +41 43 344 42 42

Hirzel.Neef.Schmid.Konsulenten AG Kirchenweg 8 8008 Zurich Switzerland Corporate Headquarters: Carlo Gavazzi Holding AG Sumpfstrasse 3 6312 Steinhausen Switzerland www.carlogavazzi.com

# 10. Restricted periods

Subject to different ordinary restricted periods being defined by the Chairman of the Board of Directors in coordination with the CEO and the CFO, the ordinary restricted periods start 30 calendar days prior to the public release of the relevant annual and interim results of the Group and end at the close of trading on the first trading day following the release of such results. For the financial year 2022/2023, the ordinary restricted periods were from October 25, 2022, until (and including) November 24, 2022 and from May 23, 2023 until (and including) June 22, 2023.

Addressees of the ordinary restricted periods are, on the one hand, the members of the Board of Directors, the Secretary to the Board of Directors as well as the CEO, the CFO and any other members of the Executive Management (if any). On the other hand, the ordinary restricted periods also apply to the members of the controlling and the internal revision (if any), all persons subordinated to the CFO and to the CFO of Automation Components, to first line management and to employees of the headquarters.

Ad hoc restricted periods may be introduced by the CEO, in coordination with the Chairman of the Board of Directors and the CFO, where the CEO considers it necessary or appropriate, including where insider information exists.

# 11. Material changes since the balance sheet date

No material changes occurred since the balance sheet date.





# Compensation Report

#### Carlo Gavazzi Group

# 1. Remuneration philosophy and basic principles

#### General

The Compensation Report provides information on the remuneration system and the compensation paid to the members of the Board of Directors and of the Executive Management of Carlo Gavazzi for the financial years 2022/23 and 2021/22.

The Company issues its Compensation Report separate from the Corporate Governance Report. The Compensation Report is written in accordance with the Swiss Federal Code of Obligations. It is also written in accordance with the Directive on Information Relating to Corporate Governance of the SIX Swiss Exchange (DCG) and the Swiss Code of Best Practice for Corporate Governance of the Swiss Business Federation (economiesuisse).

#### Remuneration objective

The compensation system at Carlo Gavazzi accords with the Company's corporate strategy and aligns the interests of the leadership team and employees with those of our shareholders. It is an important factor in attracting, motivating and retaining people with the talent essential to strengthen the Company's position in the global market of designing, manufacturing and marketing electronic equipment.

#### Governance

The Board of Directors has the overall responsibility for defining the compensation principles at Carlo Gavazzi. On an annual basis, based on the proposal of the Compensation Committee and subject to its own review, the Board of Directors ultimately decides in compliance with articles 25

and 27 of the Articles of Association (available at www.carlogavazzi.com/files/media/files/6930b8b 2b86c52483ef5f9ca5828ed9d or via the QR code on page 19), on the total compensation for the members of the Board of Directors and of the Executive Management, including the variable compensation. These decisions are approved by the Shareholders at the Annual General Meeting in accordance with article 26 of the Articles of Association (available at www.carlogavazzi.com/files/media/files/6930b8b2b86c52483ef5f9ca5828ed 9d or via the QR code on page 19).

#### **Compensation Committee**

The members of the Compensation Committee are individually elected by the shareholders at the Annual General Meeting.

The prime function of the Compensation Committee is to assist the Board of Directors in setting the compensation policies for the Board of Directors and the Executive Management of the Company as well as in determining the overall compensation policies of Carlo Gavazzi. It also prepares and proposes to the Board of Directors compensation guidelines in line with the overall corporate strategy, compensation levels, compensation structure and aggregate compensation amounts for the Board of Directors and the Executive Management. The Compensation Committee may retain external consultants to provide support in fulfilling its duties.

To determine appropriate compensation levels for the members of the Board of Directors and of the Executive Management, the Compensation Committee considers publicly available information on remuneration for internationally active Swiss Small Caps peer companies classified in the Industry Classification Benchmark (ICB) sector 2730 for Electronic and Electrical Equipment industrial companies. The peer group was reviewed in 2022 and consists of: Sensirion, Schaffner, von Roll,

Phoenix Mecano, Autoneum Holding, Feintool International Holding and Kudelski SA. During the financial year 2022/23, no external advisors were consulted on the determination of the compensation. Based on the proposal of the Compensation Committee and subject to its own review, the Board of Directors ultimately decides on the compensation on an annual basis.

For details regarding the members and the responsibilities of the Compensation Committee please refer to the report on Corporate Governance on pages 24 and 25 of the annual report.

# Benefits, contractual terms on leaving the Company

Members of the Board of Directors are individually elected at the Annual General Meeting for terms of one year and accordingly have no fixed employment agreements.

Employment contracts with members of the Executive Management do not contain unusually long notice periods or contract durations of more than 12 months. There are neither mandate agreements nor contractual severance agreements.

#### Compensation - Board of Directors

For their service in the Board of Directors, the members receive a fixed annual fee, including expenses, for the duration of their one-year term. For participation in other ad hoc meetings, members of the Board of Directors are additionally remunerated with a fixed fee. The compensation may comprise cash payment, relevant social security contributions and other expenses. The compensation of the members of the Board of Directors is not bound to specific targets of the Group. There are no share option plans in existence.

The members of the Board of Directors with respect to whom the compensation is being determined are excluded from attending the relevant part of the meeting of the Board of Directors and have no right to a say in decisions relating to their own compensation.

For the year 2021/22, the Chairman of the Board of Directors has renounced receipt of all Board compensation.

#### Compensation – Executive Management

The compensation of the members of the Executive Management consists of a fixed portion and a variable cash component related to individual and corporate performance. There are no share option plans in existence. The compensation includes salary, employer's contribution to social security as well as other expenses.

The fixed base salary considers the responsibility assumed by the respective member of the Executive Management, individual qualifications and market levels of remuneration for the respective country and position.

For the CEO of the Group in 2022/23 (from August 2022) and the CEO of Automation Components (ACBU) in 2022/23 (until July 2022) and in 2021/22, the variable portion of the compensation relates to specific, individual, measurable targets set out by the Board of Directors. In the financial years 2022/23 and 2021/22, the targets were based on revenue from sale of goods and EBITDA, each weighted 45%, and Net Working Capital Turnover weighted 10%. The variable portion is evaluated based on target attainment at the end of the financial year. The variable compensation for the CEO of the Group ranges between 0% and 40% of the pro rata base salary and may go up to 80 % of the base salary in case of targets being exceeded. The variable compensation for the CEO of Automation

Components (ACBU) ranges between 0 % and 54 % of the base salary.

In addition to the fixed base salary and the variable compensation, for the financial years 2022/23 and 2021/22, the CEO of Automation Components was granted a one-time special bonus in recognition of his efforts and achievements in guiding the Group very successfully through the challenges faced by the Group in the last two Covid-19 years. For the CFO, the variable portion of the compensation relates to individual performance and is determined by the Board of Directors at

its qualitative discretion. In the financial year 2022/23 the variable compensation amounted to approximately 40% of his annual base salary on a pro rata basis (in 2021/22, the variable compensation of the previous CFO amounted to approximately 15%).

The members of the Executive Management with respect to whom the compensation is being determined are excluded from attending the relevant part of the meeting of the Board of Directors and have no right to a say in decisions relating to their own compensation.

#### 2. Remuneration expense

#### Compensation to members of the Board of Directors

2022/23 (in CHF 1 000)	Daniel Hirschi Chairman	Stefano Premoli Trovati Vice-Chairman	Federico Foglia Member	Yolanta de Cacqueray Member	Vittorio Rossi Member	Total
Board fee, gross	450	250	100	100	200	1 100
Employer's contribution to	400	250	100	100	200	1100
social security	38	20	8	8	16	90
Other compensation	22	-	-	-	-	22
Total	510	270	108	108	216	1 212

2021/22 (in CHF 1 000)	Valeria Gavazzi Chairman*	Stefano Premoli Trovati Vice-Chairman	Federico Foglia Member	Daniel Hirschi Member	Total
Board fee, gross	-	154	67	173	394
Employer's contribution to social security	-	13	5	16	34
Other compensation	-	4	=	21	25
Total	-	171	72	210	453

(\*) For the year 2021/22, the Chairman of the Board of Directors renounced receipt of all Board compensation.

The change in the compensation of the Board of Directors between the financial years 2022/23 and 2021/22 results from the institution of a new fixed annual remuneration system in line with internationally active Swiss Small Caps peer companies.

During the year, the Group received advisory services from the consulting company of Stefano Premoli Trovati for a total of CHF 35 (2021/22: CHF 75). In 2022/23, Stefano Premoli Trovati did not receive any board fees from subsidiary companies (2021/22: CHF 24).

During the year, Vittorio Rossi received board fees from subsidiary companies of CHF 88 including employer's contributions to social security of CHF 12.

#### Compensation to members of Executive Management

2022/23 (in CHF 1 000)	Vittorio Rossi Former CEO ACBU	Anthony M. Goldstein Former CFO	Jean-Marc Théolier CEO	Tobias Bissig CFO	Total Group Management
Base salaries (fixed), gross	243	111	429	112	895
Bonus (variable), gross	254	-	246	43	543
Bonus, gross (one-off special award)	239	=	-	-	239
Employer's contribution to social secur	ity 230	9	109	20	368
Other compensation	1	7	11	9	28
Total	967	127	795	184	2 073

2021/22 (in CHF 1 000)	Vittorio Rossi CEO ACBU	Anthony M Goldstein CFO	Total Group Management
Base salaries (fixed), gross	433	190	623
Bonus (variable), gross	234	30	264
Bonus, gross (one-off special award)	256	-	256
Employer's contribution to social security	301	18	319
Other compensation	4	12	16
Total	1 228	250	1 478

The compensation of the Executive Management includes the compensation for the former CFO Anthony M. Goldstein as Member of the Executive Management until October 31, 2022 (seven months) as well as the compensation for the new CFO Tobias Bissig appointed commencing November 1, 2022 (five months)

The change in the compensation of the Executive Management between financial years 2022/23 and 2021/22, results from (i) overall higher bonus payments (paid to the CEO and CFO) due to increased achievements of the performance targets used to determine the variable compensation and (ii) the composition of the Executive Management, with the appointment of Tobias Bissig (replacing Anthony M. Goldstein as of November 1, 2022) as the new CFO.

The compensation of Vittorio Rossi, CEO ACBU until July 26, 2022, is denominated in EUR and converted using the average EUR/CHF exchange rate of the year.

# Loans and credits to the members of the Board of Directors or Executive Management

Statutory rules regarding the principles of compensation, loans, credits and pension benefits are set out in Art. 30 of the Articles of Association (available at www.carlogavazzi.com/files/media/files/6930b8b2b86c52483ef5f9ca5828ed9d or via the QR code on page 19).

There were no company loans nor credits outstanding to current or former members of the Board of Directors, Executive Management or any related party as of March 31, 2023 and 2022, respectively.

# Compensation to former members of the Board of Directors or Executive Management

No compensation was paid to former members of the Board of Directors during the financial years 2022/23 and 2021/22, respectively. Anthony M. Goldstein, as former member of the Executive Management continued to receive a total compensation amounting to CHF 92 (including base salary, employer's contribution to social security as well as other expenses) for work performed during the first transition months of November 2022 until March 2023 (amount not included in the compensation to members of the Executive Management).

No compensation was paid to former members of Executive Management during the financial year 2021/22.

#### Compensation to related parties

Compensation to any related parties during the financial years 2022/23 and 2021/22, respectively, was market compliant.

Details on related party transactions can be viewed in note 25 to the Consolidated Financial Statements of the Company.

#### Report of the Statutory Auditor

# Report of the statutory auditor

#### to the General Meeting of Carlo Gavazzi Holding AG

#### Steinhausen

#### Report on the audit of the remuneration report

#### Opinion

We have audited the remuneration report of Carlo Gavazzi Holding AG (the Company) for the year ended 31 March 2023. The audit was limited to the information on remuneration, loans and advances pursuant to Art. 14 to 16 of the Ordinance against Excessive Remuneration in Listed Companies Limited by Shares (Ordinance) contained in note 2 on pages 38 to 40 of the remuneration report.

In our opinion, the information on remuneration, loans and advances in the remuneration report (pages 38 to 40) complies with Swiss law and article 14 to 16 of the Ordinance.

#### Basis for opinion

We conducted our audit in accordance with Swiss law and Swiss Standards on Auditing (SA-CH). Our responsibilities under those provisions and standards are further described in the 'Auditor's responsibilities for the audit of the remuneration report' section of our report. We are independent of the Company in accordance with the provisions of Swiss law and the requirements of the Swiss audit profession, and we have fulfilled our other ethical responsibilities in accordance with these requirements.

We believe that the audit evidence we have obtained is sufficient and appropriate to provide a basis for our opinion.

#### Other information

The Board of Directors is responsible for the other information. The other information comprises the information included in the annual report, but does not include the tables marked 'audited' in the remuneration report, the financial statements and our auditor's reports thereon.

Our opinion on the remuneration report does not cover the other information and we do not express any form of assurance conclusion thereon.

In connection with our audit of the remuneration report, our responsibility is to read the other information and, in doing so, consider whether the other information is materially inconsistent with the audited financial information in the remuneration report or our knowledge obtained in the audit, or otherwise appears to be materially misstated.

If, based on the work we have performed, we conclude that there is a material misstatement of this other information, we are required to report that fact. We have nothing to report in this regard.

#### Board of Directors' responsibilities for the remuneration report

The Board of Directors is responsible for the preparation of a remuneration report in accordance with the provisions of Swiss law and the company's articles of incorporation, and for such internal control as the Board of Directors determines is necessary to enable the preparation of a remuneration report that is free from material misstatement, whether due to fraud or error. The Board of Directors is also responsible for designing the remuneration system and defining individual remuneration packages.

#### Auditor's responsibilities for the audit of the remuneration report

Our objectives are to obtain reasonable assurance about whether the information on remuneration, loans and advances pursuant to article 14 to 16 of the Ordinance is free from material misstatement, whether due to fraud or error, and to

PricewaterhouseCoopers AG, Dammstrasse 21, Postfach, 6302 Zug, Switzerland Telefon: +41 58 792 68 00, www.pwc.ch

PricewsterhouseCoopers AG is a member of the global PricewsterhouseCoopers network of firms, each of which is a separate and independent legal entity

#### Report of the Statutory Auditor

issue an auditor's report that includes our opinion. Reasonable assurance is a high level of assurance, but is not a guarantee that an audit conducted in accordance with Swiss law and SA-CH will always detect a material misstatement when it exists. Misstatements can arise from fraud or error and are considered material if, individually or in the aggregate, they could reasonably be expected to influence the economic decisions of users taken on the basis of this remuneration report.

As part of an audit in accordance with Swiss law and SA-CH, we exercise professional judgment and maintain professional scepticism throughout the audit. We also:

- Identify and assess the risks of material misstatement in the remuneration report, whether due to fraud or error, design and perform audit procedures responsive to those risks, and obtain audit evidence that is sufficient and appropriate to provide a basis for our opinion. The risk of not detecting a material misstatement resulting from fraud is higher than for one resulting from error, as fraud may involve collusion, forgery, intentional omissions, misrepresentations, or the override of internal control.
- Obtain an understanding of internal control relevant to the audit in order to design audit procedures that are appropriate in the circumstances, but not for the purpose of expressing an opinion on the effectiveness of the Company's internal control.
- Evaluate the appropriateness of accounting policies used and the reasonableness of accounting estimates and related disclosures made.

We communicate with the Board of Directors or its relevant committee regarding, among other matters, the planned scope and timing of the audit and significant audit findings, including any significant deficiencies in internal control that we identify during our audit.

We also provide the Board of Directors or its relevant committee with a statement that we have complied with relevant ethical requirements regarding independence, and communicate with them all relationships and other matters that may reasonably be thought to bear on our independence, and where applicable, actions taken to eliminate threats or safe-guards applied.

PricewaterhouseCoopers AG

Thomas III

Licensed audit expert Auditor in charge

Zug, 21 June 2023

Daniel Wyss

Licensed audit expert

3 Carlo Gavazzi Holding AG | Report of the statutory auditor to the General Meeting





# Consolidated Financial Statements

for the years ended March 31, 2023 and 2022

### Statements of Comprehensive Income

for the years ended March 31

(in CHF 1 000)	Notes	2023	2022
Continuing operations			
Revenue from sale of goods		209 601	183 389
Cost of goods sold		(100 117)	[84 837]
Gross profit		109 484	98 552
Research & development expense		(7 408)	(7 833)
Selling, general and administrative expense		(62 435)	(59 879)
Other operating income (expense), net	7	(342)	208
Operating profit (EBIT)		39 299	31 048
Financial income	8	105	34
Financial expense	8	(639)	(625)
Profit before income tax		38 765	30 457
Income tax expense	20	(10 536)	(8 421)
Net profit for the year		28 229	22 036
Other comprehensive income			
Actuarial gains (losses) on employee benefit obligations	18	342	877
Tax impact on actuarial gains (losses) on employee benefit obligations		(60)	(130)
Total items that will not be reclassified to profit or loss		282	747
Exchange difference on translation of foreign operations		[4 293]	[4 269]
Total items that may be reclassified subsequently to profit or loss		[4 293]	[4 269]
		, ,	
Total other comprehensive income for the year, net of tax		(4 011)	(3 522)
Total comprehensive income for the year		24 218	18 514
Net profit attributable to owners of Carlo Gavazzi Holding AG		28 229	22 036
Comprehensive income attributable to owners of Carlo Gavazzi Holding AG		24 218	18 514
Earnings per share from net profit of continuing operations			
for the year attributable to owners of Carlo Gavazzi Holding AG			
(in CHF per share)			
Designed diluted comings now share of antiquity and allowed			
Basic and diluted earnings per share of continuing operations:		7.05	
- registered shares	9	7.95	6.20
- bearer shares	9	39.71	31.00

The accompanying notes are an integral part of the consolidated financial statements.

#### **Balance Sheets**

		as	of
(in CHF 1 000)	Notes	March 31 2023	March 3' 2022
Assets			
Current assets			
Cash and cash equivalents		49 231	66 775
Fixed deposits	2.8	15 470	
Trade receivables	11	35 819	31 203
Other receivables	12	14 387	9 376
Inventories	13	43 307	33 954
Total current assets	15	158 214	141 308
Total current assets		100 214	141 000
Non-current assets			
Property, plant and equipment	14	8 743	8 585
Right-of-use assets	2.11	6 028	6 939
Intangible assets	15	8 055	8 562
Other receivables	12	390	564
Deferred income tax assets	20	3 917	3 159
Total non-current assets		27 133	27 809
Total assets		185 347	169 117
Total assets		103 347	107 117
Liabilities and equity			
Current liabilities			
Trade payables		17 104	15 728
Other payables	16	18 288	20 522
Lease liabilities	2.11, 17	2 501	2 410
Other provisions	19	1 290	_
Current income tax liabilities		5 589	3 458
Total current liabilities		44 772	42 118
Non-current liabilities			
Other payables	16	543	745
Lease liabilities	2.11, 17	3 697	4 678
Employee benefit obligations	18	3 857	4 783
Other provisions	19	392	409
Deferred income tax liabilities	20	202	189
Total non-current liabilities	20	8 691	10 804
Total liabilities		53 463	52 922
Equity			
Share capital	21	10 661	10 661
Capital reserves		600	600
Other reserves	22	(31 959)	(27 948
Retained earnings		152 582	132 882
Total equity attributable to owners of Carlo Gavazzi Holding AG		131 884	116 195
<u> </u>			
Total liabilities and equity		185 347	169 117

# Statements of Changes in Equity

	Att	avazzi Holding	Jing AG		
(in CHF 1 000) Notes	Share capital	Capital reserves	Other reserves	Retained earnings	Total equity
Equity at April 1, 2021	10 661	600	(24 426)	119 374	106 209
Net profit for the year	_	_	_	22 036	22 036
Actuarial gains (losses) on employee					
benefit obligations, net of tax	_	-	747	-	747
Exchange difference on translation of foreign operations	_	-	(4 269)	-	[4 269]
Other comprehensive income for the year	-	-	(3 522)	-	(3 522)
Total comprehensive income for the year	-	-	(3 522)	22 036	18 514
Dividends 10	_	_	_	(8 528)	(8 528)
Total transactions with owners	-	-	-	(8 528)	(8 528)
Equity at March 31, 2022	10 661	600	(27 948)	132 882	116 195
Net profit for the year	_	_	_	28 229	28 229
Actuarial gains (losses) on employee					
benefit obligations, net of tax	_	_	282	_	282
Exchange difference on translation of foreign operations	_	-	(4 293)	-	[4 293]
Other comprehensive income for the year	-	-	(4 011)	-	(4 011)
Total comprehensive income for the year	-	-	(4 011)	28 229	24 218
Dividends 10	_	_	-	(8 529)	(8 529)
Total transactions with owners	-	-	-	(8 529)	(8 529)
Equity at March 31, 2023	10 661	600	(31 959)	152 582	131 884

The accompanying notes are an integral part of the consolidated financial statements.

48

#### Statements of Cash Flows

for the years ended March 31

(in CHF 1000)	Notes	2023	2022
Cash flow from operating activities			
Profit for the year		28 229	22 036
Income taxes	20	10 536	8 421
Depreciation and amortization		5 584	5 858
Loss (gain) on disposal of property, plant and equipment	7	(91)	(62
Changes in other non-cash items		(168)	(346
Changes in working capital:			
- Change in trade receivables and other receivables		(11 647)	(8 335
- Change in inventories		(10 837)	(7 474
- Change in trade payables and other payables		1 763	7 23
Interest received		48	18
Interest paid		(218)	(252
Income taxes paid		(9 167)	(6 694
Cash flow from operating activities		14 032	20 40
Cash flow from investing activities  Purchases of property, plant and equipment	14	(3 237)	(2 403
	14 15	(3 237)	(2 403
Purchases of intangible assets  Proceeds from disposal of property, plant and equipment	13	109	213
Payments for fixed deposits	2.8	(15 473)	210
Cash flow from investing activities	2.0	(18 604)	(2 375
Cash flow from financing activities  Dividends paid	10	(8 529)	(8 528
Principal elements of lease payments	2.11, 17	(2 478)	(2 592
Repayment of borrowings		-	
Cash flow from financing activities		(11 007)	(11 120
Change in cash and cash equivalents		(15 579)	6 91
Cash and cash equivalents at the beginning of the year		66 775	62 46
Effects of exchange rate changes on cash and cash equivalents		(1 965)	(2 602
Cash and cash equivalents at the end of the year		49 231	66 775

The accompanying notes are an integral part of the consolidated financial statements.

#### Notes to the Consolidated Financial Statements

#### 1. General information

Carlo Gavazzi Holding AG with its subsidiaries (together Carlo Gavazzi Group, hereinafter "the Group") is an internationally active electronics company. Its core business Automation Components consists of design and manufacture of electronic control components for the global industrial automation markets. Carlo Gavazzi Holding AG is a publicly traded company listed on the Swiss stock exchange (SIX Swiss Exchange) in Zurich. The address of its registered office is Sumpfstrasse 3, CH-6312 Steinhausen, Switzerland.

The financial year of the Group ends on March 31. The Group reporting currency is Swiss Francs (CHF). The consolidated financial statements are presented in thousands of Swiss Francs (CHF 1 000) and, accordingly, all amounts have been rounded off to the nearest thousand Swiss Francs unless otherwise stated.

These audited consolidated financial statements were approved for publication by the Board of Directors on June 21, 2023, and will be recommended for approval at the Annual General Meeting to be held on July 25, 2023.

#### 2. Material accounting and valuation policies

The material accounting and valuation policies employed in the preparation of these consolidated financial statements are described below. These policies have been applied consistently in all the reporting periods presented, unless otherwise stated.

#### 2.1 Basis of preparation

The consolidated financial statements of the Carlo Gavazzi Group have been prepared in accordance with International Financial Reporting Standards (IFRS) and interpretations issued by the IFRS Interpretations Committee (IFRS IC) applicable

to companies reporting under IFRS. The financial statements comply with IFRS as issued by the International Accounting Standards Board (IASB).

The Group's consolidated financial statements have been prepared on a historical cost basis.

The preparation of consolidated financial statements in accordance with IFRS requires management to make judgements, estimates and assumptions that may affect the reported amounts of assets and liabilities, income and expenses, as well as the disclosure of contingent liabilities and contingent assets during the reporting period. Whilst these estimates are based on management's best knowledge of current circumstances and possible future events, actual results may ultimately differ from these estimates.

#### 2.2 Changes in accounting policies

# 2.2.1 New and amended standards adopted by the Group

The Group did not apply any new or amended standards which had any material impact on the consolidated financial statements.

# 2.2.2 New and amended IFRS not yet applied Certain new accounting standards and

interpretations have been published that are not mandatory for March 31, 2023 reporting periods and have not been early adopted by the Group. These standards are not expected to have a material impact on the entity in the current or future reporting periods and on foreseeable future transactions.

#### 2.3 Principles of consolidation

#### Group companies

Group companies are all entities (including structured entities) over which the Group has control. Carlo Gavazzi Group controls an entity when the Group is exposed to, or has rights to, variable returns from its involvement with the entity and has

50

the ability to affect those returns through its power over the entity. New group companies are fully consolidated from the time at which control of the company is transferred to Carlo Gavazzi Group. They are deconsolidated at the point in time at which control ceases.

Assets and liabilities as well as the income and expenses of these companies are fully (100%) consolidated. All material internal group transactions, balances and unrealized profits and losses resulting from internal group transactions are eliminated.

#### Non-controlling interests

The share of net assets and net profit attributable to non-controlling interests is indicated separately in the consolidated balance sheets, the consolidated statement of comprehensive income, and the consolidated statement of changes in equity. For the years presented, there were no non-controlling interests.

#### 2.4 Foreign currency translation

#### Functional and presentation currency

The consolidated financial statements are presented in Swiss Francs (CHF) as the presentation currency. The group companies compile their financial statements in their functional currency, which is the currency of the primary economic environment in which they operate.

#### Foreign currency translation

All assets and liabilities in the balance sheets of the group companies that are denominated in respective functional currencies are translated into Swiss Francs at the closing rate. Items in the comprehensive income statements and cash flow statements are translated at average exchange rates (unless this average is not a reasonable approximation of the cumulative effect of the rates prevailing on the transaction dates, in which case income and expenses are translated at the rate on the date of the transactions). The resulting translation differences are recognized in other

comprehensive income. When a group company is sold, the cumulative translation differences recognized in shareholders' equity are recycled to the income statement.

The following exchange rates into Swiss Francs were used during the periods:

#### **Year-end rates - balance sheets**

Currency	Unit	31.03.2023	31.03.2022
BRL	100	18.06	19.48
CAD	1	0.68	0.74
CNY	100	13.32	14.56
DKK	100	13.32	13.76
EUR	1	0.99	1.02
GBP	1	1.13	1.21
HKD	100	11.66	11.79
MYR	100	20.74	21.95
NOK	100	8.74	10.55
SEK	100	8.82	9.89
SGD	1	0.69	0.68
USD	1	0.92	0.92

#### Average rates - comprehensive income statement

Currency	Unit	01.04.2022 - 31.03.2023	01.04.2021 - 31.03.2022
BRL	100	18.56	17.24
CAD	1	0.72	0.73
CNY	100	13.95	14.32
DKK	100	13.36	14.36
EUR	1	0.99	1.07
GBP	1	1.15	1.26
HKD	100	12.18	11.76
MYR	100	21.48	22.01
NOK	100	9.62	10.59
SEK	100	9.21	10.44
SGD	1	0.70	0.68
USD	1	0.96	0.92

# Foreign currency transactions and balances in the individual financial statements

Foreign currency transactions are translated into the functional currency using the exchange rates prevailing at the dates of the transactions or valuation where items are remeasured.

All exchange differences are recognized in the income statement, except for intercompany transactions having the nature of a permanent financial investment which are directly recorded in equity.

#### 2.5 Cash and cash equivalents

The Group considers all highly liquid investments with original maturity of three months or less to be cash.

Cash and cash equivalents are reported at their nominal value

#### 2.6 Trade receivables

Trade receivables are recognized initially at fair value and subsequently measured at amortized cost using the effective interest method, less impairment losses recognized for expected lifetime credit losses. The Group applies the simplified approach for the measurement of the expected lifetime credit losses which is based on known uncollectible accounts, aged receivables, historical losses and forward-looking parameters specific to the debtors and the economic environment.

Concentrations of credit risk with respect to trade receivables are limited due to the large number of geographically diverse customers which make up the Group's customer base, thus spreading credit risk. Some European countries require longer payment terms as a part of doing business and this may subject the Group to a higher risk of non-collectability. This risk is evaluated when determining the bad debt allowance. The Group generally does not require collateral from its customers.

Changes to the bad debt allowance as well as effective losses due to bad debts are shown in selling, general and administrative expense.

#### 2.7 Other receivables

This item includes all other receivables that do not arise from deliveries of products (e.g., VAT credits, withholding tax credits, receivables from social insurances, etc.). Included are also advances to suppliers as well as prepaid expenses (e.g. for rent, consulting, insurance premiums, etc.). Other receivables are recognized initially at fair value and subsequently measured at amortized cost using the effective interest rate method.

#### 2.8 Financial assets

The Group classifies its financial assets in the following categories: at amortized cost, fair value through other comprehensive income (FVOCI) and fair value through profit or loss (FVPL). The classification depends on the Group's business model for managing the financial assets and on their contractual cash flow characteristics. Financial assets are generally classified as current assets unless they are not expected to be realized within 12 months after the end of the reporting period.

# 2.8.1 Classification of financial assets al Financial assets at amortized cost

These assets are debt instruments held to collect contractual cash flows that are solely payments of the principal amount and interest and are measured at amortized cost using the effective interest rate method less impairment losses recognized for expected credit losses (refer to note 2.8.3). Interest, foreign currency revaluations and impairment losses are recognized in the income statement. Financial assets at amortized costs comprise cash and cash equivalents and fixed deposits, trade receivables and other receivables in the balance sheet (notes 2.5, 2.6 and 2.7). Fixed deposits include money market funds and government treasury security investments in financial assets with an initial maturity date of three months up to twelve months.

#### b) Financial assets at FVOCI

These assets are debt instruments held both for selling and collecting contractual cash flows that are solely payments of the principal amount and interest and equity instruments not held for trading. Financial assets at FVOCI are measured at fair value. Interest, foreign currency revaluations and impairment losses (refer to note 2.8.3) are recognized in the income statement. Any other changes in fair value are recognized in other comprehensive income.

#### c) Financial assets at FVPL

These assets are equity instruments held for trading or financial assets designated by the Group as financial assets at FVPL. Derivatives are also categorized in this category unless they are designated as hedges. Gains or losses arising from changes in the fair value are presented in the income statement within other operating income (expense), net in the period in which they arise. Dividend income from financial assets at FVPL is recognized in the income statement as part of other operating income (expense), net when the Group's right to receive payment is established.

# 2.8.2 Recognition and measurement of financial assets

Regular purchases and sales of financial assets are recognized on the trade-date, the date on which the Group commits to purchase or sell the asset. Investments are initially recognized at fair value plus transaction costs for all financial assets not carried at FVPL. Financial assets at FVPL are initially recognized at fair value and transaction costs are expensed in the income statement. Financial assets are derecognized when the rights to receive cash flows from the investments have expired or have been transferred and the Group has transferred substantially all risks and rewards of ownership.

# 2.8.3 Impairment of financial assets at amortized costs

An allowance for expected credit losses (ECL) is recognized for all financial assets at amortized cost. For debt instruments at FVOCI fair value, changes in connection with the expected credit losses are

recognized in the income statement. ECL are based on the difference between the contractual cash flows and the cash flow that the Group expects to receive. The Group applies the simplified approach for measuring the ECL allowance for trade receivables (note 2.6) and the general approach for all other financial assets at amortized cost and debt instruments at FVOCI.

The general approach for measuring the ECL allowance is based on the amount of credit losses resulting from default events expected to occur during 12 months after the reporting date, unless the credit risk has increased significantly since initial recognition. If there has been a significant increase in credit risk since initial recognition, the ECL are based on lifetime expected credit losses.

To assess whether there is a significant increase in credit risk the Group compares the risk of a default occurring on the financial asset as at the reporting date with the risk of default as at the date of initial recognition. The Group considers available reasonable and supportive forward-looking information. Especially the following indicators are incorporated:

- Significant financial difficulty of the issuer or obligor(internal and external credit rating as far as available).
- Actual or expected significant adverse changes in business, financial or economic conditions that are expected to cause significant change to the borrower's ability to meet its obligations.
- Actual or expected significant changes in the operating results of the borrower.
- A breach of contract, such as a default or delinquency in interest or principal payments.
- The Group, for economic or legal reasons relating to the borrower's financial difficulty, granting to the borrower a concession that the lender would not otherwise consider.

 It becomes probable that the borrower will enter bankruptcy or other financial reorganization.

Regardless of the analysis above, a significant increase in credit risk is presumed if a debtor is more than 30 days past due in making a contractual payment.

If, in a subsequent period, the amount of the impairment loss decreases and the decrease can be related objectively to an event occurring after the impairment was recognized (such as an improvement in the debtor's credit rating), the reversal of the previously recognized impairment loss is recognized in the income statement.

#### 2.9 Inventories

Inventories are stated at the lower of cost or net realizable value. The first-in, first-out (FIFO) method is applied to finished goods inventory and the weighted-average method is applied to production inventory. The cost of finished goods and work in progress comprise raw materials, direct labour costs and other costs that can be directly allocated, such as production overhead expenditures. Provision for write-downs is established when there is a reasonable indication that the Group will not be able to recover the cost of the specific inventory items.

#### 2.10 Property, plant and equipment

Property, plant and equipment include land, property used for operational purposes, facilities, machinery, IT equipment and motor vehicles, as well as plant and equipment under construction.

Property, plant and equipment are reported at their purchase price or construction costs less scheduled accumulated depreciation and accumulated impairment losses. The cost of property, plant and equipment includes the estimated costs of dismantling and removing the asset and restoring the site on which it is located (decommissioning

costs) and the corresponding liability is recognized in accordance with IAS 37.

Depreciation is calculated using the straight-line method over the estimated useful lives, as follows:

Land	No depreciation
Buildings	50 years
Leasehold improvements (maximum)	10 years
Machinery and equipment	6 years
Furniture and fixtures	6 years
Motor vehicles	4 years
IT equipment	3 years

Maintenance, repairs and minor renewals are charged to expense as incurred. Major renewals and betterments are capitalized and depreciated over their estimated useful lives.

When assets are retired or otherwise disposed of, the cost is removed from the asset account and the corresponding accumulated depreciation is removed from the related reserve account. Any gain or loss resulting from such retirement or disposal is included in the income statement.

#### 2.11 Leases

Amounts recognized in the balance sheet The balance sheet shows the following amounts relating to leases:

Right-of-use assets

(in CHF 1 000)	2023	2022
Buildings	5 122	6 092
Machinery and equipment	72	92
Motor vehicles	810	668
IT equipment	24	87
Total	6 028	6 939
Lease liabilities		
- Current	2 501	2 410
- Non-current	3 697	4 678
Total	6 198	7 088

Additions to the right-of-use assets during the 2022/23 financial year were CHF 1 872 (2021/22: CHF 1 688).

The income statement shows the following amounts relating to leases:

#### Depreciation charge of right-of-use assets

Interest expense (included in financial expense)	165	171
Total	2 500	2 628
IT equipment	69	83
Motor vehicles	404	422
Machinery and equipment	48	63
Buildings	1 979	2 060
(In CHF 1 000)	2022/23	2021/22
(in CHF 1 000)	2022/23	2021/22

The total cash outflow for leases in the 2022/23 financial year was CHF 2 478 (2021/22: CHF 2 592).

# The Group's leasing activities and how these are accounted for

The Group leases various offices, warehouses, equipment and cars. Rental contracts are typically made for fixed periods of maximum ten years but may have extension options as described below. The Group's lease contracts generally do not contain non-lease components.

Lease terms are negotiated on an individual basis and contain a wide range of different terms and conditions. The lease agreements do not impose any covenants, but leased assets may not be used as security for borrowing purposes.

Leases are recognized as a right-of-use asset and a corresponding liability at the date at which the leased asset is available for use by the Group. Each lease payment is allocated between the liability and finance cost. The finance cost is charged to profit or loss over the lease period to produce a constant periodic rate of interest on the remaining balance of the liability for each period. The right-of-use asset is depreciated over the shorter of the asset's useful life and the lease term on a straight-line basis.

Assets and liabilities arising from a lease are initially measured on a present value basis. Lease liabilities include the net present value of the following lease payments:

- fixed payments
- variable lease payments that are based on a rate
- the exercise price of a purchase option if the lessee is reasonably certain to exercise that option, and
- payments of penalties for terminating the lease, if the lease term reflects the lessee exercising that option.

Lease payments to be made under reasonably certain extension options are also included in the measurement of the liability.

The lease payments are discounted using the interest rate implicit in the lease. If that rate cannot be determined, the lessee's incremental borrowing rate is used, being the rate that the lessee (which has no recent third-party financing) would have to pay to borrow the funds necessary to obtain an asset of similar value in a similar economic environment with similar terms and conditions.

Right-of-use assets are measured at cost comprising the following:

- the amount of the initial measurement of lease liability
- any lease payments made at or before the commencement date less any lease incentives received
- any initial direct costs, and
- restoration costs.

Right-of-use assets are generally depreciated over the shorter of the asset's useful life and the lease term on a straight-line basis. If the Group is reasonably certain to exercise a purchase option, the right-of-use asset is depreciated over the underlying asset's useful life. The Group neither revalues its land and buildings within property, plant and equipment nor its buildings within right-of-use assets.

Critical judgements in determining the lease term In determining the lease term, management considers all facts and circumstances that create an economic incentive to exercise an extension option, or not exercise a termination option. Extension options (or periods after termination options) are only included in the lease term if the lease is reasonably certain to be extended (or not terminated). The assessment is reviewed if a significant event or a significant change in circumstances occurs which affects this assessment and that is within the control of the lessee.

#### 2.12 Intangible assets

#### Goodwill

The acquisition method of accounting is used to account for all business combinations, regardless of whether equity instruments or other assets are acquired. The consideration transferred for the acquisition of a subsidiary comprises:

- (i) the fair values of the assets transferred,
- (ii) the liabilities incurred to the former owners of the acquired business,
- (iii) the equity interests issued by the Group,
- (iv) the fair value of any asset or liability resulting from a contingent consideration arrangement, and
- (v) the fair value of any pre-existing equity interest in the subsidiary.

Identifiable assets acquired and liabilities and contingent liabilities assumed in a business combination are, with limited exceptions, measured initially at their fair values at the acquisition date.

Acquisition-related costs are expensed as incurred. The excess of:

- (i) the consideration transferred,
- (ii) the amount of any non-controlling interest in the acquired entity, and
- (iii) the acquisition-date fair value of any previous equity interest in the acquired entity

over the fair value of the net identifiable assets acquired is recorded as goodwill. If those amounts

are less than the fair value of the net identifiable assets of the business acquired, the difference is recognized directly in profit or loss as a bargain purchase.

Goodwill on acquisitions of subsidiaries is included in intangible assets as disclosed in note 15. Goodwill is not amortized but it is tested for impairment annually, or more frequently if events or changes in circumstances indicate that it might be impaired and is carried at cost less accumulated impairment losses. Gains and losses on the disposal of an entity include the carrying amount of goodwill relating to the entity sold.

Goodwill is allocated to cash-generating units for the purpose of impairment testing. The allocation is made to those cash-generating units or groups of cash-generating units that are expected to benefit from the business combination in which the goodwill arose. The units or groups of units are identified at the lowest level at which goodwill is monitored for internal management purposes, being the operating segments. Additional information is disclosed in note 5.

#### Research and development

Expenditure incurred on research and development is distinguished between the research phase and the development phase. All research phase expenditure is charged to the income statement as incurred. For development expenditure, it is capitalized as an internally generated intangible asset only if it meets strict criteria relating to technical feasibility, intention to complete, ability to use or sell, generation of future economic benefits, availability of adequate technical, financial and other resources to complete its development and reliable measurement of the costs incurred. Expenditure capitalized is amortized over the planned economic life or in relation to the expected revenue over the economic useful life, up to a maximum of five years from the entry-into-service of the product or asset, using the straight-line method. Intangible assets that do not have a finite economic life and therefore cannot be depreciated on a straight-line basis are subject to an annual test for impairment.

#### Software

Amounts paid out for acquired software such as start-up, pre-opening, pre-operating, training costs and all the pre-going-live costs are recognized as expense when incurred and include project initiation, solution mapping, preparation, process workshops, initial system set-up, technical training, creation of solution concepts, creation of prototypes, implementation and maintenance costs relating to the software and cloud providers.

Acquired computer software licenses for own use, which are not an integral part of hardware, are capitalized on the basis of the costs incurred to acquire and bring the related software to use. These software licenses are amortized using the straight-line method over their useful economic lives of three to five years, from the point at which the asset is ready for use.

#### 2.13 Assets held for sale

The Group's assets are reclassified as held for sale when a sale within one year is highly probable and the assets are available for immediate sale in their present condition.

Non-current assets held for sale are re-evaluated at the lower of fair value less cost to sell or the carrying amounts at the date they meet the held for sale criteria. Any resulting impairment loss is recognized in the income statement.

The liabilities of an asset classified as held for sale or of a group of assets held for sale are disclosed separately from other liabilities in the balance sheet. Such assets and liabilities may not be offset and disclosed as a single amount.

#### 2.14 Impairment of non-financial assets

Non-financial assets are assessed on each balance sheet date for any indication of impairment. If any such indication exists, a test is carried out to estimate if the carrying amount could exceed the higher of the asset's fair value less costs to sell and its value in use. If this is the case, the appropriate impairment loss is recognized.

The same method is applied to reversals of impairment losses as for identifying impairment, i.e., a review must be carried out on each reporting date to assess whether there are indications that an impairment loss might no longer exist or might have decreased. If this is the case, the amount of the decrease in impairment loss must be determined (difference between recoverable amount and net carrying amount).

Goodwill is tested for impairment annually and when circumstances indicate that the carrying value may be impaired. Impairment is determined by assessing the recoverable amount of the cashgenerating unit or group of cash-generating units to which the goodwill relates. Impairment losses relating to goodwill cannot be reversed in future years.

#### 2.15 Trade payables

Trade payables are obligations to pay for goods or services that have been acquired in the ordinary course of business from suppliers. Accounts payable are classified as current liabilities if payment is due within one year or less (or in the normal operating cycle of the business if longer). If not, they are presented as non-current liabilities.

Trade payables are recognized initially at fair value and subsequently measured at amortized cost using the effective interest rate method

#### 2.16 Other payables

Other payables include non-interest-bearing liabilities, in particular VAT liabilities, liabilities for social security payments, current and non-current employee benefits (e.g. accrued paid annual leave and overtime, bonuses, etc.) as well as accrued expenses, short-term provisions and prepaid income.

Other payables are recognized initially at fair value and subsequently measured at amortized cost using the effective interest rate method.

#### 2.17 Borrowings

Borrowings are divided into current and non-current depending on the time to maturity and include bank overdrafts, loans and finance leases.

Borrowings are recognized initially at fair value, net of transaction costs incurred. In subsequent periods, loans are stated at amortized cost using the effective interest rate method with any difference between proceeds (net of transaction costs) and the redemption value being recognized in the income statement over the terms of the borrowing.

#### 2.18 Employee benefits

#### Pension obligations

The Group has a range of pension plans designed to take account of local conditions and practices in individual countries in which the Group operates. The Swiss subsidiaries provide a defined benefit plan for their employees; subsidiaries in other jurisdictions provide both defined contribution plans and defined benefit plans for their employees. The plans are generally funded through payments to insurance companies or trustee-administered funds. Costs related to post-employment benefits are recognized as personnel expenses allocated to the functions to which the respective employees contribute.

A defined contribution plan is a pension plan under which the Group pays fixed contributions into a separate entity (insurance company or fund). The Group has no legal or constructive obligations to pay further contributions if the fund does not hold sufficient assets to pay all employees benefits relating to employee services in the current and prior periods. A defined benefit plan is a pension plan that is not a defined contribution plan. Defined benefit plans typically specify an amount

of pension benefit that an employee will receive upon retirement, usually dependent on one or more factors such as age, years of service and salary.

For defined benefit plans, the amount recognized in the balance sheet corresponds to the present value of the defined benefit obligation at the balance sheet date reduced by the fair value of plan assets. The defined benefit obligation is calculated annually by an independent actuary using the projected unit credit method. The present value of the defined benefit obligation is determined by discounting the estimated future cash outflows using interest rates of high-quality corporate bonds that are denominated in the currency in which the benefits will be paid, and that have terms to maturity approximating to the terms of the related pension liability. Any underfunding will be recognized as a liability. Overfunding, however, will only be capitalized to the extent that it represents economic benefits for the Group.

Actuarial gains and losses arising from experience adjustments and changes in actuarial assumptions are charged or credited to other comprehensive income in the period in which they arise.

Past-service costs are recognized immediately in the income statement.

For defined contribution plans, the Group pays contributions to publicly or privately administered pension insurance plans on a mandatory, contractual or voluntary basis. The Group has no further payment obligations once the contributions have been paid.

#### Termination indemnity

Italian law requires the Italian group companies to grant termination indemnity benefits (TFR) to all employees. Up to a pension reform which introduced new regulations for employee termination benefits beginning from January 1, 2007, termination indemnity benefits were classified and accounted for as defined benefit plans. Beginning January 1, 2007, the plans are considered to be defined contribution plans. The termination benefit provision accrued up

to December 31, 2006 continues to be accounted for as a defined benefit plan and is recorded at the actuarial present value of the benefits for which the employees are currently entitled based on the employee's expected separation or retirement date. The benefit obligation is not covered by separately identified assets (unfunded plan).

#### 2.19 Provisions and contingent liabilities

Provisions are recognized when the Group has a present legal or constructive obligation because of past events, it is probable that an outflow of resources will be required to settle the obligation and a reliable estimate can be made of the amount of the obligation.

A provision is measured on the best estimate concept, i.e. the amount recognized as a provision is the best estimate of the expenditure required to settle the present obligation on the balance sheet date. The amount of a provision is reviewed for appropriateness at every balance sheet date. Long-term provisions are discounted.

Contingent liabilities arise from past events where the outcome depends on future events. As the probability either cannot be measured reliably or the probability for a subsequent outflow lies below 50%, contingent liabilities are not recognized in the balance sheet but are described in the Notes.

#### 2.20 Equity

Equity includes share capital, capital reserves, other reserves and retained earnings.

Share capital is the par value of all outstanding shares.

Capital reserves contain gains and losses realized on the sale of own shares held in previous years.

Retained earnings are profits, including legal and free reserves, that are not distributed as dividends

and which are generally freely available, except legal reserves.

Other reserves include currency translation differences, actuarial gains and losses on postemployment benefit obligations as well as their related income tax effect on other comprehensive income.

#### 2.21 Revenue from contracts with customers

The Group designs and manufactures electronic control components for the global industrial automation markets. Revenue from contracts with customers comprises all revenues that are derived from sales of products to third parties after deduction of sales taxes and discounts. Sales are recognized when control of the products has transferred, being when the products are delivered to the customer. the customer has full discretion over the use of the product in their production and there is no unfulfilled obligation that could affect the customer's acceptance of the products. Delivery occurs when the products have been shipped to the specific location, the risks of obsolescence and loss have been transferred to the customer, and either the customer has accepted the products in accordance with the sales contract, the acceptance provisions have lapsed, or the Group has objective evidence that all criteria for acceptance have been satisfied.

No element of financing is deemed present, as there are no contracts where the period between revenue recognition and payment by the customer exceeds one year. The Group's obligation to repair or replace faulty products under standard warranty terms is recognized as a provision (note 19).

A trade receivable (note 11) is recognized when the products are delivered, as this is the point in time that the consideration is unconditional because only the passage of time is required before the payment is due. There are currently no material contract assets and liabilities in connection with revenue from contracts with customers.

For internal and external reporting purposes the Group disaggregates revenue from contracts with customers into geographical regions which is outlined in the segment information (note 5).

#### 2.22 Borrowing costs

Borrowing costs comprise interest and other costs that are incurred in connection with the borrowing of funds. Borrowing costs that are directly attributable to the acquisition, construction or production of a qualifying asset are capitalized as part of the cost of that asset.

#### 2.23 Income taxes

The income tax expense or credit for the period is the tax payable on the current period's taxable income based on the applicable income tax rate for each jurisdiction adjusted by changes in deferred tax assets and liabilities attributable to temporary differences and to unused tax losses.

The current income tax charge is calculated on the basis of the tax laws enacted or substantively enacted at the end of the reporting period in the countries where the Company's subsidiaries operate and generate taxable income. Management periodically evaluates positions taken in tax returns with respect to situations in which applicable tax regulation is subject to interpretation. It establishes provisions where appropriate based on amounts expected to be paid to the tax authorities.

Deferred income tax is provided in full, using the liability method, on temporary differences arising between the tax bases of assets and liabilities and their carrying amounts in the consolidated financial statements. However, deferred tax liabilities are not recognized if they arise from the initial recognition of goodwill. Deferred income tax is also not accounted for if it arises from initial recognition of an asset or liability in a transaction other than a business combination that at the time of the transaction affects neither accounting nor taxable

profit or loss. Deferred income tax is determined using tax rates (and laws) that have been enacted or substantially enacted by the end of the reporting period and are expected to apply when the related deferred income tax asset is realized, or the deferred income tax liability is settled.

Deferred tax assets are recognized only if it is probable that future taxable amounts will be available to utilize those temporary differences and losses.

Deferred tax liabilities and assets are not recognized for temporary differences between the carrying amount and tax bases of investments in foreign operations where the Company is able to control the timing of the reversal of the temporary differences and it is probable that the differences will not reverse in the foreseeable future.

Deferred tax assets and liabilities are offset when there is a legally enforceable right to offset current tax assets and liabilities and when the deferred tax balances relate to the same taxation authority. Current tax assets and tax liabilities are offset where the entity has a legally enforceable right to offset and intends either to settle on a net basis, or to realize the asset and settle the liability simultaneously. For leases under IFRS 16, the net method is used.

Current and deferred tax is recognized in profit or loss, except to the extent that it relates to items recognized in other comprehensive income or directly in equity. In this case, the tax is also recognized in other comprehensive income or directly in equity, respectively.

#### 2.24 Government grants

Grants from the government are recognized at their fair value where there is a reasonable assurance that the grant will be received and the Group will comply with all attached conditions. Note 23 provides further information on how the Group accounts for government grants.

#### 2.25 Business combinations

All business combinations are accounted for using the acquisition method. The cost of an acquisition is measured as the fair value of the assets transferred, liabilities incurred and the equity interests issued, including the fair value of any asset or liability resulting from a contingent consideration arrangement. Acquisition-related costs are expensed as incurred. The identifiable assets acquired, or liabilities and contingent liabilities assumed in a business combination are measured initially at fair value at the acquisition date. The excess of the consideration transferred over the fair value of the identifiable net assets acquired is recorded as goodwill and allocated to the cash-generating units or group of cash-generating units depending on the level at which it is monitored by management. If the consideration transferred is lower than the fair value of the acquirer's share of the identifiable net assets acquired (bargain purchase), the difference is recognized directly in the income statement.

#### 3. Financial risk management

The Group classifies its financial assets and liabilities into the following categories as per IFRS 7:

#### Financial assets

2023	2022
49 231	66 775
15 470	-
35 819	31 203
12 755	8 207
113 275	106 185
2023	2022
17 104	15 728
20 121	21 267
6 468	7 161
43 693	44 156
	49 231 15 470 35 819 12 755 113 275 2023 17 104 20 121 6 468

No additional disclosures of fair value are presented because carrying value is a reasonable approximation of fair value.

#### 3.1 Financial risk factors

The Group's activities expose it to a variety of financial risks: market risk (including foreign exchange risk, price risk and cash flow and fair value interest rate risk), credit risk and liquidity risk.

Generally, financial risk management focuses on the unpredictability of financial markets and seeks to minimize potential adverse effects on financial performance, however, the Group does not use derivative financial instruments to hedge risk exposures.

Risk management and its effectiveness is regularly monitored by the Board of Directors.

#### a) Market risk

#### Foreign exchange risk

The Group operates internationally and is exposed to foreign exchange risks arising from various currency exposures, primarily with respect to EUR (incl. pegged currencies) against USD. The Group does not actively hedge foreign exchange risks, however, where possible it seeks to reduce these risks by natural hedging (cash inflows and outflows in a specific currency should be in balance as much as possible).

Foreign exchange risks arise when commercial transactions of operations are not denominated in the functional currency of the respective legal entity, but instead in another currency. Foreign exchange risks also arise from translation differences when preparing the consolidated financial statements in Swiss Francs, however, they are excluded for the purpose of the sensitivity analysis for currency risk. As stated above there are currency exposures with respect to EUR against USD in the amount of CHF 1 430 (2022: CHF 334). A change in foreign currency exchange rates of EUR against USD of 10 %, with all other variables held constant, would have caused

the result of the Group to be higher/lower by around CHF 143 (2022: CHF 33) with a consequent effect on the equity.

#### Price risk

The Group is not exposed to either equity securities price risk or commodity price risk.

#### Cash flow and fair value interest rate risk

The Group's interest rate risk arises from bank overdrafts and long-term borrowings. Borrowings issued at variable rates expose the Group to cash flow interest rate risk. Borrowings issued at fixed rates expose the Group to fair value interest rate risk. As a result of the Group's positive net cash position and having no borrowings, the interest rate risk is considered to be immaterial. Consequently, a sensitivity analysis has not been provided.

#### b) Credit risk

Credit risk is managed on a local basis for accounts receivable balances. Each local entity is responsible for managing and analyzing the credit risk for each of their new clients before standard payment and delivery terms and conditions are offered. Local management may also define credit limits for each customer. As there is no independent rating for most customers, local credit control departments assess the credit quality of the customers, considering their financial position, past experience and other factors. There is no concentration of credit risk in respect of trade receivables as the

Group has a large number of geographically diverse customers.

Other credit risk arises from cash and cash equivalents and deposits with banks. Counterparty risk is minimized by ensuring that current account deposits are maintained with financial institutions whose credit ratings by one of the major independent rating agencies are usually at least "A-" or else the highest available in the country where the relevant group company is domiciled.

The Group's investments in fixed deposits are considered to be low risk investments. The credit ratings of the deposits are monitored for credit deterioration and impairment risk is considered to be minimal.

#### c) Liquidity risk

Liquidity risk is the risk that the Group would not be able to meet its financial obligations on time. The monitoring of liquidity and allocation of resources by the Group always allows for maintenance of adequate liquidity levels. In addition, the Group maintains credit lines with several financial institutions.

The table below analyzes the Group's financial liabilities into relevant maturity groupings based on the remaining period at the balance sheet date to the contractual maturity date; the amounts disclosed are the contractual undiscounted cash flows.

The remaining contractual maturities are as follows:

as at March 31, 2023	up to	between	between	more than	
(in CHF 1 000)	1 year	2-3 years	4-5 years	5 years	Total
Trade payables	17 104	-	-	-	17 104
Other payables	19 578	79	-	464	20 121
Leases	2 520	2 913	913	122	6 468
Total	39 202	2 992	913	586	43 693
as at March 31, 2022	up to	between	between	more than	
(in CHF 1 000)	1 year	2-3 years	4-5 years	5 years	Total
Trade payables	15 728	=	_	_	15 728
Other payables	20 522	83	-	662	21 267
Leases	2 473	3 105	1 329	254	7 161
Total	38 723	3 188	1 329	916	44 156

#### 3.2 Capital risk management

The Group's primary objective is to maintain a strong equity base in order to maintain investor, creditor and market confidence and to sustain the future development of the business. As of March 31, 2023, equity represented 71.2% of total assets [2022: 68.7%].

The Group reviews the capital structure and the equity of the subsidiaries as required to cover the associated risks

To maintain or adjust the capital structure, the Group may adjust the dividend payment to shareholders, return capital to shareholders, issue new shares and issue or reduce debt.

# 4. Critical accounting estimates and judgements

Estimates and judgements are continually evaluated and are based on historical experience and other factors, including expectations of future events that are believed to be reasonable under the circumstances

The Group makes estimates and assumptions concerning the future. The estimates and assumptions that may have a significant risk of causing a material adjustment to the carrying amounts of assets and liabilities within the next financial periods mainly relate to income taxes, employee benefit obligations, allowance for doubtful accounts and warranties.

#### Income taxes

The Group is subject to taxation in numerous jurisdictions. In this respect the Group and its subsidiary companies are regularly exposed to audits by the various governmental bodies and authorities, where the outcome of findings particularly in the area of transfer pricing depends

very often on individual judgements. Considerable judgement is required in determining tax provisions. Liabilities for anticipated tax audit issues are recognized based on estimates of whether additional taxes will be due. These estimates could prove to be too pessimistic, or, in a negative scenario, additional tax liabilities would have to be recorded in the future. Additional information is disclosed in note 20.

Furthermore, the capitalization of deferred tax assets is based on assumptions about the future profitability of certain group companies. There is an inherent risk that these estimates made by management may turn out to be too optimistic or too pessimistic.

#### Employee benefit obligations

The present value of the pension obligations depends on several factors that are determined on an actuarial basis using several assumptions. The assumptions used in determining the net cost (income) for pensions include the discount rate. Any changes in these assumptions will impact the carrying amount of pension obligations.

The group companies determine the appropriate discount rate at the end of each year. This is the interest rate that should be used to determine the present value of estimated future cash outflows expected to be required to settle the pension obligations. In determining the appropriate discount rate, the group companies consider the interest rates of high-quality corporate bonds that are denominated in the currency in which the benefits will be paid and that have terms to maturity approximating the terms of the related pension obligations.

Other key assumptions for pension obligations are based in part on current market conditions. Additional information is disclosed in note 18.

Covid-19 and the Russia-Ukraine war Management has been closely monitoring the effects if any of Covid-19 pandemic impacts particularly in China and of the Russia-Ukraine war on the Group's financial position and performance. The Group's profitability has neither been negatively impacted by the Covid-19 pandemic nor the Russia-Ukraine war.

#### 5. Segment reporting

The Group is an international electronics company active in designing, manufacturing and marketing electronic control components for the global markets of industrial and building automation. The Group has only one operating and reportable segment, the information for the segment therefore mainly corresponds to the figures in the consolidated financial statements. When the Group implemented IFRS 8 "Operating Segments", the following circumstances led to the conclusion that it only has one reportable segment:

- Internal monthly reporting for the only operating segment is carried out in concentrated form for the whole Group.
- Because of the close integration of the group companies, focusing individually on production, logistics, marketing and selling, key decisions are, consequently, made by corporate management at consolidated group level and not on the basis of the financial statements of individual legal entities.
- The holding company only provides corporate services; its operating result is monitored in the internal monthly reporting.

The reconciliation of operating profit (EBIT) to profit before income tax is as follows:

(in CHF 1 000)	2022/23	2021/22
Operating profit (EBIT)		
- Automation Components	39 798	32 133
- Reconciling items	(499)	(1 085)
<b>Total operating profit (EBIT)</b>	39 299	31 048
Financial income (expense), net	(534)	(591)
Profit before income tax	38 765	30 457

Segment assets and liabilities are reconciled to total assets and liabilities as follows:

(in CHF 1 000)	2023	2022
Assets		
- Automation Components	163 292	146 620
- Reconciling items	22 055	22 497
<b>Total assets</b>	185 347	169 117
Liabilities		
- Automation Components	52 090	50 384
- Reconciling items	1 373	2 538
Total liabilities	53 463	52 922

#### Geographical information

#### Revenue from sale of goods by customer location

(in CHF 1 000)	2022/23	2021/22
Switzerland	4 090	2 438
Germany	21 453	20 327
Austria	22 967	12 649
Other EMEA	95 754	87 709
Total EMEA	144 264	123 123
USA	28 983	24 427
Other Americas	10 786	10 107
<b>Total Americas</b>	39 769	34 534
China	18 410	19 156
Other Asia	7 158	6 576
Total Asia	25 568	25 732
<b>Total Group</b>	209 601	183 389

## Property, plant and equipment, right-of-use assets and intangible assets by location of assets

(in CHF 1 000)	2023	2022
Switzerland	1 696	1 933
Germany	369	446
Austria	70	19
Other EMEA	16 263	16 902
Total EMEA	18 398	19 300
USA	481	609
Other Americas	146	209
<b>Total Americas</b>	627	818
China	3 609	3 725
Other Asia	192	243
Total Asia	3 801	3 968
Total Group	22 826	24 086

#### Revenues from external customers

The Group's revenues are split into product groups determined as Controls 46% (2021/22: 43%), Sensors 20% (2021/22: 23%) and Switches 34% (2021/22: 34%). However, these product groups do not represent operating segments, because they are not used for decision-making purposes.

As stated above, the Group has a large number of customers and, during the periods, no single customer accounted for more than 10% of the Group's revenue from the sale of goods.

#### 6. Employee benefit expense

Total	53 087	52 501
Termination benefit	_	-
Other expenses	656	708
Other social security cost	6 730	6 392
Post-employment benefit cost	1 090	1 163
Wages and salaries	44 611	44 238
(in CHF 1 000)	2022/23	2021/22

Employee benefit expense is included in the income statement under cost of goods sold, research & development expense and selling, general and administrative expense.

Employee benefit expense is stated after deducting government grants received for wage subsidies and short-time work compensation as shown in note 23.

#### 7. Other operating income and expense

(in CHF 1 000)	2022/23	2021/22
Other operating income		
Gain on sale of property, plant		
and equipment	91	62
Gain on disposal of P&T business	-	189
Reversal of provisions	-	204
Other	237	143
<b>Total other operating income</b>	328	598
Other operating expense		
Loss on disposal of property, plant		
and equipment	(8)	-
Personnel indemnity cost	(125)	(144)
Other	(537)	(246)
Total other operating expense	(670)	(390)
Total other operating income		
(expense), net	(342)	208

#### 8. Financial income and expense

(in CHF 1 000)	2022/23	2021/22
Financial income		
Interest income from financial assets	105	34
Total financial income	105	34
Financial expense		
Interest expense and finance charges	(113)	(117)
Interest expense for lease liabilities	(165)	(171)
Net foreign exchange loss	(361)	(337)
Total financial expense	(639)	(625)
Total financial income (expense), net	(534)	(591)

#### 9. Earnings per share

Earnings per registered share are computed based on the weighted average number of registered shares of CHF 3.00 each outstanding during the years.

Earnings per bearer share are computed based on the weighted average number of bearer shares of CHF 15.00 each outstanding during the years.

Basic and diluted earnings per share are as follows:

(in CHF 1 000)	2022/23	2021/22
Not mucht attails utable to assume of		
Net profit attributable to owners of	00.000	00.006
Carlo Gavazzi Holding AG	28 229	22 036
Percentage of registered shares		
outstanding in comparison		
with the share capital outstanding	45.03 %	45.03 %
Percentage of bearer shares		
outstanding in comparison		
with the share capital outstanding	54.97 %	54.97%
Registered shares		
Net profit attributable to		
registered shareholders	12 712	9 923
Average number of shares		
outstanding	1 600 000	1600 000
n ! 1917 1 !		
Basic and diluted earnings per	= 0=	( 00
registered share (CHF)	7.95	6.20
Bearer shares		
Net profit attributable to		
bearer shareholders	15 517	12 113
Average number of shares		
outstanding	390 710	390 710
Daris and diluted combines are		
Basic and diluted earnings per	20.51	91.00
bearer share (CHF)	39.71	31.00

#### 10. Dividends paid and proposed

Carlo Gavazzi Holding AG pays one dividend per financial year. The Annual General Meeting held

on July 26, 2022, resolved to distribute a dividend for the financial year 2021/22, with value August 2, 2022, as follows (in CHF):

Total ordinary dividend paid	CHF 1 000	8 529
Ordinary dividend per bearer share	CHF	12.00
Ordinary dividend per registered share	CHF	2.40

At the Annual General Meeting to be held on July 25, 2023, payment of the following dividend for 2022/23 will be proposed:

Proposed dividend CHF 1	1 000 8 529
Dividend per bearer share CHF	12.00
Dividend per registered share CHF	2.40

#### 11. Trade receivables

Total	35 819	31 203
Less provision for receivables	(382)	(639)
Trade receivables	36 201	31 842
(in CHF 1 000)	2023	2022

#### Movements in the provision for impairment of receivables

(in CHF 1 000)	2022/23	2021/22
Balance at April 1	(639)	(735)
Utilization of provision	49	94
Reversal of unused provision	298	1
Increase in provision	(113)	(51)
Foreign exchange effect	23	52
Balance at March 31	(382)	(639)

Ageing analysis of trade receivables	Not	
as at March 31, 2023	Total	impaired
Not oronduo	20.202	20.202
Not overdue	29 393	29 393
Less than 1 month overdue	3 580	3 580
Between 1-3 months overdue	1 059	1 059
Between 3-6 months overdue	1 777	1 777
Between 6-12 months overdue	94	12
More than 12 months overdue	298	26
Total	36 201	35 847

as at March 31, 2022	Total	Not impaired
Not overdue	26 483	26 483
Less than 1 month overdue	3 358	3 336
Between 1-3 months overdue	1 185	1 082
Between 3-6 months overdue	534	474
Between 6-12 months overdue	98	72
More than 12 months overdue	184	27
Total	31 842	31 474

The carrying amounts of the Group's trade receivables are denominated in the following currencies:

(in CHF 1 000)	2023	2022
EUR	18 509	15 267
USD	5 320	4 136
CNY	4 678	2 926
SEK	1 644	3 126
DKK	1 672	1 619
NOK	815	960
CAD	980	1124
GBP	966	834
Other	1 235	1 211
Total	35 819	31 203

#### 12. Other receivables

(in CHF 1 000)	2023	2022
Current		
VAT and other tax receivables	11 390	7 219
Advances to suppliers	160	318
Receivables from suppliers	899	280
Other receivables	306	390
Prepaid expense	1 632	1 169
<b>Total current</b>	14 387	9 376
Non-current		
Deposits for deferred employee		
compensation	25	200
Deposits for rental contracts	348	347
Other receivables	17	17
Total non-current	390	564
Total other receivables	14 777	9 940

The carrying amounts of the Group's other receivables are denominated in the following currencies:

USD 323 CNY 771 SEK 255	14 7	7 9 940
USD 323 CNY 771	6.	3 633
USD 323	25	5 40
	7'	1 493
EUR 12 815 8	32	3 492
	12 8	5 8 282
(in CHF 1 000) 2023	20	3 2022

All non-current receivables are due within five years from the end of the reporting period. No impairments were recognized on other receivables in 2022/23 (2021/22: nil).

#### 13. Inventories

(in CHF 1 000)	2023	2022
Raw materials and supplies	18 765	15 737
Work in progress	4 620	3 827
Finished goods	23 394	17 512
Inventories, gross	46 779	37 076
Less allowance for valuation	(3 472)	(3 122)
Total	43 307	33 954

The cost of inventories recognized as expense and included in cost of goods sold in 2022/23 amounted to CHF 99 632 (2021/22: CHF 84 934).

#### 14. Property plant and equipment

(in CHF 1 000)	Land	Buildings	Leasehold improvements	Construction in progress	Machinery and equipment	Furniture and fixtures	Motor vehicles	IT equipment	Total
Historical cost									
Balance at April 1, 2021	90	1 231	6 838	13	33 177	3 318	2 388	5 285	52 340
Additions	-	-	232		1 473	138	219	341	2 403
Disposals	-	-	(412)	-	(5 267)	(798)	(292)	(810)	(7 579)
Currency translation difference	es (7)	(94)	(361)	(1)	(1743)	(164)	(142)	(315)	(2 827)
Reclassifications	-	-	-	(4)	4	(102)	-	102	_
Balance at March 31, 2022	83	1 137	6 297	8	27 644	2 392	2 173	4 603	44 337
Additions	_	_	436	=	1 804	172	454	371	3 237
Disposals	-	-	(38)	-	(28)	(47)	(381)	(401)	(895)
Currency translation difference	es (3)	(36)	(271)	-	(1 302)	(77)	(86)	(176)	(1 951)
Reclassifications	-	-	1	-	4	(1)	-	(4)	_
Balance at March 31, 2023	80	1 101	6 425	8	28 122	2 439	2 160	4 393	44 728
Accumulated depreciation									
Balance at April 1, 2021	-	(687)	(5 025)	-	(27 435)	(2 944)	(1 655)	(4 778)	(42 524)
Annual depreciation	-	(23)	(308)	-	(1 984)	(131)	(311)	(256)	(3 013)
Depreciation on disposals	-	_	412	-	5 152	798	252	807	7 421
Currency translation difference	es -	53	271	-	1 514	143	100	283	2 364
Reclassifications	-	_	_	-	_	102	_	(102)	
Balance at March 31, 2022	-	(657)	(4 650)	_	(22 753)	(2 032)	(1 614)	(4 046)	(35 752)
Annual depreciation	_	(23)	(389)	_	(1 636)	(135)	(227)	(231)	(2 641)
Depreciation on disposals	-		33	-	28	45	369	402	877
Currency translation difference	es -	21	194	-	1 048	67	56	145	1 531
Reclassifications	-	-	-	-	-	1	-	(1)	
Balance at March 31, 2023	_	(659)	(4 812)	_	(23 313)	(2 054)	(1 416)	(3 731)	(35 985)
Net book value									
at March 31, 2022	83	480	1 647	8	4 891	360	559	557	8 585
at March 31, 2023	80	442	1 613	8	4 809	385	744	662	8 743

Depreciation of property, plant and equipment is included in the income statement under cost of goods sold, research & development expense and selling, general and administrative expense.

#### 15. Intangible assets

Historical cost         Balance at April 1, 2021       6 338       3 964         Additions       -       185         Disposals       -       (132)         Currency translation differences       394       (143)         Balance at March 31, 2022       6 732       3 874         Additions       -       3         Disposals       -       (6)         Currency translation differences       (60)       (79)         Balance at March 31, 2023       6 672       3 792	
Balance at April 1, 2021       6 338       3 964         Additions       -       185         Disposals       -       (132)         Currency translation differences       394       (143)         Balance at March 31, 2022       6 732       3 874         Additions       -       3         Disposals       -       (6)         Currency translation differences       (60)       (79)         Balance at March 31, 2023       6 672       3 792	
Additions       -       185         Disposals       -       (132)         Currency translation differences       394       (143)         Balance at March 31, 2022       6732       3874         Additions       -       3         Disposals       -       (6)         Currency translation differences       (60)       (79)         Balance at March 31, 2023       6 672       3 792	10 302
Currency translation differences       394       (143)         Balance at March 31, 2022       6 732       3 874         Additions       -       3         Disposals       -       (6)         Currency translation differences       (60)       (79)         Balance at March 31, 2023       6 672       3 792	185
Currency translation differences       394       (143)         Balance at March 31, 2022       6 732       3 874         Additions       -       3         Disposals       -       (6)         Currency translation differences       (60)       (79)         Balance at March 31, 2023       6 672       3 792	(132)
Additions       -       3         Disposals       -       (6)         Currency translation differences       (60)       (79)         Balance at March 31, 2023       6 672       3 792	251
Disposals         -         (6)           Currency translation differences         (60)         (79)           Balance at March 31, 2023         6 672         3 792	10 606
Currency translation differences (60) (79)  Balance at March 31, 2023 6 672 3 792	3
Balance at March 31, 2023 6 672 3 792	(6)
	(139)
Accumulated amortization	10 464
Balance at April 1, 2021 - (2 100)	(2 100)
Balance at April 1, 2021 - (2 100)	(2 100)
Annual amortization – (217)	(217)
Amortization on disposals – 132	132
Currency translation differences - 141	141
Balance at March 31, 2022 - (2 044)	(2 044)
Annual amortization - (443)	(443)
Amortization on disposals - 6	6
Currency translation differences - 72	72
Balance at March 31, 2023 - (2 409)	(2 409)
Net book value	
at March 31, 2022 6 732 1 830	8 562
at March 31, 2023 6 672 1 383	

Within intangible assets only goodwill is assumed to have an indefinite life. Amortization of intangible assets is included in the income statement under cost of goods sold, research & development expense and selling, general and administrative expense.

All goodwill resulting from past business combinations is monitored for internal management purposes at the operating segment (ACBU) level, as reflected in these consolidated financial statements. Goodwill has been tested for impairment as at March 31, 2023 and March 31, 2022 at this level. No impairment charge arose.

The recoverable amount of the cash-generating unit is determined based on value in use calculations. These calculations use pre-tax cash flow projections based on financial budgets approved by management covering

a three-year period. Cash flows beyond the three-year period are extrapolated using an appropriate estimated growth rate of 1.5% at March 31, 2023 and March 31, 2022. This growth rate is consistent with forecasts included in industry reports specific to the industry in which the CGU operates. The assumptions made reflect experience and/or market expectations. A decrease in projected growth rate after the year 2025/26 to zero would not change the result of the impairment test. The discount rate applied to the cash flow projections is based on the weighted average cost of capital and is correspondingly adjusted to the specific business risks. The pre-tax discount rate applied was 8.98% at March 31, 2023, and 8.08% at March 31, 2022. Management is of the opinion that possible changes in the assumptions made, barring any exceptional events, would not lead to any impairment charge.

#### 16. Other payables

(in CHF 1 000)	2023	2022
Current		
VAT payable	2 407	2 953
Payables to employees	541	791
Payables for social security, pensions	S	
and other employee costs	686	647
Insurance	-	37
Other payables	352	509
Advances from customers	162	320
Accrued warranty costs	249	315
Accrued personnel expense	10 880	11 179
Accrued distributor costs	307	58
Accrued ERP consultants	215	1 376
Accrued consultants	923	834
Other accrued expense	1 566	1 503
Total current	18 288	20 522
Non-current		
Other payables	521	548
Accrued personnel expense	22	197
Total non-current	543	745
Total other payables	18 831	21 267

#### 17. Borrowings

This section sets out an analysis of net cash (debt) and the movements in net cash (debt) for each of the years presented:

#### Net cash (debt) reconciliation

(in CHF 1 000)	2023	2022
Current		
Cash and cash equivalents	49 231	66 775
Lease liabilities	(2 501)	(2 410)
Net current cash (debt)	46 730	64 365
Non-current		
Lease liabilities	(3 697)	(4 678)
Net non-current cash (debt)	(3 697)	(4 678)
Net cash (debt)	43 033	59 687

	Liabiliti	es from financing activi	ties	Other	assets
(in CHF 1 000)	Borrowings	Leases	Sub-total	Cash	Total
Net cash (debt) at April 1, 2021	_	(8 512)	(8 512)	62 466	53 954
Cash flows	-	2 592	2 592	6 911	9 503
Acquisition - leases	-	(1 168)	(1 168)	-	(1 168)
Foreign exchange adjustments	-	-	-	(2 602)	(2 602)
Net cash (debt) at March 31, 2022	-	(7 088)	(7 088)	66 775	59 687
Cash flows	_	2 478	2 478	(15 579)	(13 101)
Acquisition - leases	-	(1 588)	(1 588)	_	(1 588)
Foreign exchange adjustments	_	_	_	(1 965)	(1 965)
Net cash (debt) at March 31, 2023	_	(6 198)	(6 198)	49 231	43 033

#### 18. Employee benefit obligations

The amounts recognized in the balance sheet for pension benefits are determined as follows:

(in CHF 1 000)	2023	2022
Present value of funded obligations	7 496	7 595
Fair value of plan assets	(6 488)	(6 394)
Underfunding	1 008	1 201
Present value of unfunded obligations	2 849	3 582
Total	3 857	4 783

The movement in the defined benefit obligation over the year is as follows:

(in CHF 1 000)	2022/23	2021/22
Balance at April 1	11 133	13 189
Current service cost	419	427
Contributions from plan participants	104	61
Interest cost	172	90
Actuarial losses (gains)	(574)	(672)
Benefits paid	(365)	(1 061)
Past service cost	(119)	(23)
Settlements and curtailments	-	(468)
Exchange differences	(426)	(410)
Balance at March 31	10 344	11 133

The movement in the fair value of plan assets over the year is as follows:

(in CHF 1 000)	2022/23	2021/22
Balance at April 1	6 394	6 118
Contributions from employer	233	195
Contributions from plan participants	104	61
Interest income	84	28
Actuarial gains (losses)	(231)	208
Benefits paid	118	(156)
Change due to plan combinations	(14)	(14)
Administrative expense	(2)	(2)
Exchange differences	(198)	(44)
Balance at March 31	6 488	6 394

The employee benefit expense charged in the income statement under cost of goods sold, research & development expense and selling, general and administrative expense is as follows:

2022/23	2021/22
385	465
1 090	1 163
1 475	1 628
	385 1 090

The amounts recognized in the income statement are determined as follows:

(in CHF 1 000)	2022/23	2021/22
Defined benefit plans		
Current service cost	419	427
Interest cost	172	90
Return on plan assets (expected)	(84)	(28)
Administrative expense	2	2
Past service cost	(119)	(23)
Amortization of net gain (loss)	(5)	(3)
Curtailment loss (gain) recognized	-	_
Total defined benefit plans	385	465
Defined contribution plans		
Employer contributions	1 090	1 163
Total defined contribution plans	1 090	1 163
Total	1 475	1 628

The remeasurement recognized in the statement of other comprehensive income is comprised as follows:

(in CHF 1 000)	2022/23	2021/22
Actuarial gains (losses)		
- arising from changes in		
demographic assumptions	(1)	=
- arising from changes in		
financial assumptions	881	980
- arising from plan experience	(307)	(310)
- arising from revaluation of assets	(234)	208
- Return on plan assets		
(excluding amounts in net interest)	3	(1)
Total	342	877

During the next financial year, the Group expects employer contributions to defined benefit plans to amount to CHF 268.

The weighted average duration of the defined benefit obligation is 13.2 years (2022: 13.4 years).

The principal actuarial assumptions are as follows:

	2022/23	2021/22
Switzerland		
Discount rate	2.15 %	1.20 %
Inflation rate	1.50 %	0.75 %
Future salary increases	2.00 %	1.25 %
Future pension increases	0.00%	0.00%
Norway		
Discount rate	3.00 %	2.58 %
Inflation rate	0.00%	0.00%
Future salary increases	3.75 %	2.75 %
Future pension increases	3.50 %	2.50 %

The sensitivity of the defined benefit obligation to a change of  $\pm - 0.25\%$  in these assumptions is as follows:

(in CHF 1 000)	+0.25 %	-0.25 %	
Discount rate	(164)	174	
Inflation rate	18	(18)	
Future salary increases	46	(40)	
Future pension increases	101	(26)	

Assumptions regarding future mortality experience are set based on actuarial advice in accordance with published statistics and experience in each territory. Mortality assumptions for Switzerland are based on post-retirement mortality tables BVG 2020 GT and for Norway on the tables K 2013 BE.

The methods and types of assumptions used in preparing the sensitivity analysis did not change compared to the previous period.

The major categories of plan assets are as follows:

	2023	2022
Switzerland		
Cash and cash equivalents	2.40 %	0.60 %
Equity instruments	30.90 %	33.60 %
Debt instruments	23.00 %	24.30 %
Property	27.40 %	25.50 %
Other	16.30 %	16.00 %
Total	100.00 %	100.00 %
Norway		
Cash and cash equivalents	0.00 %	0.00%
<b>Equity instruments</b>	12.20 %	10.30 %
Debt instruments	77.40 %	78.50 %
Property	9.90 %	10.40 %
Other	0.50 %	0.80 %
Total	100.00 %	100.00%

All equity and debt instruments are quoted or daily traded (mostly collective funds).

Carlo Gavazzi operates two funded defined benefit plans in Switzerland and Norway. The pension plans grant old-age, disability, spouse and childpensions. The benefits are granted in relation to a percentage of the salary (in Norway final salary plan). In Switzerland, when reaching retirement age, the savings capital will be converted at a fixed conversion rate into an old-age pension. If an employee leaves his employment with Carlo Gavazzi prior to reaching pensionable age, the cumulative balance of the savings account is withdrawn from the pension plan and is transferred into the pension plan of the employee's new employer. If a pension fund would enter into an underfunded status. the active members and Carlo Gavazzi would be required to make additional contributions until such time as the fund is in a fully funded position. Both the Swiss and the Norwegian plans are expected to outperform corporate bonds in the long-term. Pension plan assets of the subsidiaries in Norway and Switzerland are invested with trusteeadministered funds. Investment strategy and decisions are made at the sole discretion of the respective fund trustees. The Boards of Trustees handle the general management of the pension schemes, ensure compliance with the statutory requirements, define the strategic objectives and policies of the pension schemes and identify the resources for their implementation. They determine the level of benefits and the investment strategy for the plan assets based on asset/liability analyses performed periodically. The basis for these analyses are the statutory pension obligations as these largely determine the cash flows of the funds. The Boards decide also on the asset allocation and are responsible towards the authorities for the correct administration of the collective foundations.

Subsidiaries in all other jurisdictions provide unfunded pension plans only.

#### 19. Other provisions

Resto	ration		
(in CHF 1 000)	cost	Warranties	Total
Current			
Balance at March 31, 2021	-	_	-
Additions	-	-	=
Utilization	-	_	-
Reversal of unused provision	-	-	=
Currency translation difference	es –	-	-
Balance at March 31, 2022	-	-	-
Additions	-	1 290	1 290
Utilization	-	_	-
Reversal of unused provision	-	=	-
Currency translation difference	es –	-	-
Balance at March 31, 2023	_	1 290	1 290
NT.			
Non-current			
Balance at March 31, 2021	434	2	436
Additions	3	- (-)	3
Utilization	_	(2)	(2)
Reversal of unused provision	-		-
Currency translation differences		_	(28)
Balance at March 31, 2022	409	-	409
Additions			
Utilization Property of the Pr			_
Reversal of unused provision	-		()
Currency translation differences		_	(17)
Balance at March 31, 2023	392	=	392

#### 20. Income taxes

Income tax expense is as follows:

004) 165
(30)
(36) 379
1 576 7 877
22/23 2021/22

Carlo Gavazzi Holding AG is incorporated in Switzerland, but the Group operates in numerous countries with differing tax laws and rates. Profits are generated primarily outside Switzerland. The Group calculates its expected tax rate as a weighted average of the tax rates in the relevant tax jurisdictions.

Reconciliation of profit before income tax to income tax expense is as follows:

(in CHF 1 000)	2022/23	2021/22
Profit before income tax	38 765	30 457
Average tax rate	25.71 %	25.72 %
Expected income tax expense	9 970	7 833
Effect of non-tax-deductible expense	714	67
Effect of non-taxable items	(711)	(477)
Effect of waived capitalization of		
tax losses	1	2
Utilization of previously unrecognized		
tax losses	(170)	(92)
Adjustments in respect of prior periods	(36)	379
Taxes not directly related to income	442	361
Other	326	348
Effective income tax expense	10 536	8 421

Variations in the average tax rate depend on the breakdown of results among the various entities and tax jurisdictions. The average tax rate did not differ materially from the previous year.

At the balance sheet date, the deferred tax assets and liabilities were attributable to items in the balance sheet as follows:

(in CHF 1 000)	2023	2022
Trade receivables	(15)	(312)
Inventories	1 906	1 011
Property, plant and equipment	305	334
Intangible assets	28	26
Other assets	8	319
Other payables	1 169	1 320
Leases	43	28
Tax loss carry-forwards	271	244
Net deferred tax assets (liabilities)	3 715	2 970
of which reported in the balance	e sheet as:	
Deferred income tax assets	3 917	3 159
Deferred income tax liabilities	(202)	(189)

For tax return purposes, certain subsidiaries have tax loss carry-forwards as follows:

#### Summary of tax loss carry-forwards

	Gross value		Tax benefits	
(in CHF 1 000)	2023	2022	2023	2022
Expiring in				
1-8 years	-	-	-	_
Unlimited	1 234	1 107	271	244
Tax loss carry-forwards capitalized at March 31	1 234	1 107	271	244
Expiring in				
1 year	-	13	-	2
4 years	=	71	-	11
5 years	99	354	12	53
6 years	1 033	1 029	129	154
7 years	1 147	1 023	143	153
8 years	-	796	-	119
Unlimited	3 918	4 104	1 331	1 399
Tax loss carry-forwards not capitalized at March 31	6 197	7 390	1 615	1 891
Total tax loss carry-forwards	7 431	8 497	1886	2 135

Deferred income tax assets are recognized for tax loss carry-forwards to the extent that the realization of the related tax benefit through future taxable profits is probable. The major amounts are derived from non-profitable subsidiaries which, based on approved mid-term business plans and budgets, are not expected to generate taxable profits in the foreseeable future.

#### 21. Share capital

The share capital of Carlo Gavazzi Holding AG at March 31, 2023 amounts to CHF 10 661 (2022: CHF 10 661) and is divided into registered shares of CHF 3.00 each and bearer shares of CHF 15.00 each. Each share carries one vote and all shares are entitled to receive dividends. The registered share capital amounts to CHF 4 800 divided into 1 600 000 registered shares of CHF 3.00 each (2022: 1 600 000 of CHF 3.00 each). The bearer share capital amounts to CHF 5 861 divided into 390 710 bearer shares of CHF 15.00 each (2022: 390 710 of CHF 15.00 each). All issued shares are fully paid.

There are no restrictions in the Statutes of Carlo Gavazzi Holding AG concerning the registration of registered shares. Under Swiss law, a company can hold up to a maximum of 10% of its own shares. As at March 31, 2023 and March 31, 2022, the Group held no own shares.

#### 22. Other reserves

benefit obligation Exchange different ranslation of for operations Other comprehent for the year Total comprehent for the year	ns, net of nce on eign	(4 293) ome (4 293)	282 - 282 282	(4 293) (4 011) (4 011)
Exchange different ranslation of for operations Other comprehent for the year	ns, net of nce on eign	(4 293) ome (4 293)	-	(4 293)
Exchange differe translation of for operations Other comprehen	ns, net of nce on eign	(4 293) ome	-	(4 293)
Exchange different ranslation of for operations	ns, net of nce on eign	(4 293)	282	
Exchange different translation of for	ns, net of nce on	tax -	282	
Exchange differe	ns, net of nce on		282	282
	ns, net of		282	282
benefit obligation			282	282
		remployee		
Actuarial gains (1	osses) or	n employee		
<b>Equity at March</b> 3	31, 2022	(27 076)	(872)	(27 948)
for the year		(4 269)	747	(3 522)
<b>Total comprehen</b>	sive inco	me		
for the year		(4 269)	747	(3 522)
Other comprehe	nsive inc	ome		
operations		(4 269)	-	(4 269)
translation of for	eign			
Exchange differe	nce on			
benefit obligation	ns, net of	tax -	747	747
Actuarial gains (1	osses) or	n employee		
Equity at March	31, 2021	(22 807)	(1 619)	(24 426)
(in CHF 1 000)	transia	ion reserve	OCI	reserves

#### 23. Government grants

Government grants amounting to CHF 248 (2022: 219) were received mainly for job support, wage subsidies, short-time work compensation and quarantine benefits in connection with Covid-19 support. Government grants are included in the income statement under cost of goods sold, research & development expense and selling, general and administrative expense. There are no unfulfilled conditions or other contingencies attaching to these grants. The Group did not benefit directly from any other forms of government assistance.

#### 24. Commitments and contingencies

#### Guarantees and sureties

The Group has guaranteed the debt to banks and other third parties on behalf of consolidated subsidiaries to cover banking facilities amounting to CHF 1 425 (2022: CHF 1 460). These guarantees have no expiry date and continue to be effective if the respective banking facilities continue to be extended.

There are no loans and overdraft facilities granted to group companies by outside lenders which have been collateralized by pledging assets.

#### Pending legal cases

There are no legal cases pending against the Group where the outcome could have any material effect on the financial statements.

76

#### 25. Related party transactions

The related parties consist primarily of shareholders (with voting rights of more than 20%), members of the Board of Directors and members of Executive Management. Valeria Gavazzi, Zug, indirectly controls 73.85% (2021/22: 73.85%) of the voting rights at the end of the reporting period through Barquzin Participation SA, Zug.

#### Subsidiaries

Interests in subsidiaries are set out in note 27.

#### Key management compensation

Key management consists of members of the Board of Directors and members of Executive Management. The compensation paid or payable to key management personnel (all for short-term benefits), including employer's social security contributions, is as follows:

(in CHF 1 000)	2022/23	2021/22
Key management personnel compo	ensation	
Short-term employee benefits	3 192	1 910
Post-employment benefits	93	45
Long-term benefits	-	_
Termination benefits	-	_
Share-based payments	-	-
Total	3 285	1 955

At the end of the reporting period, CHF 1 142 (2022: CHF 973) was outstanding within accrued personnel expense in other payables (note 16). Detailed remuneration disclosures are provided in the compensation report on pages 35 to 40.

#### Other transactions

During the year, the Group received advisory services from the member of the Board of Directors Stefano Premoli Trovati for a total of CHF 35. (2021/22: CHF 75). In addition, he received board fees from subsidiary companies of CHF nil (2021/22: CHF 24). At the end of the reporting period, CHF nil (2022: CHF 75) was outstanding within accrued consultants in other payables (note 16). Outstanding balances at the end of the reporting period are interest free and settlement occurs in cash. There were no further transactions other than dividends paid to shareholders. Dividends paid to related party shareholders amounted to CHF 3 536 (2021/22: CHF 3 536). Transactions relating to dividends were on the same terms and conditions that applied to all other shareholders.

There were no other significant transactions with related parties during the periods.

#### 26. Events after the balance sheet date

There were no events subsequent to the balance sheet date that require adjustment to or disclosure in the financial statements.

#### 27. Subsidiaries

At March 31, 2023 the following non-listed companies were held by Carlo Gavazzi Holding AG:

Percentage of shares held	Company name and domicile	(Local curr	Share capital ency in 1 000)
100%	CARLO GAVAZZI PARTICIPATION DANMARK A/S, Hadsten, Denmark	DKK	10 000
100%	CARLO GAVAZZI GmbH, Vienna, Austria	EUR	73
100%	CARLO GAVAZZI SA, Vilvoorde, Belgium	EUR	224
100%	CARLO GAVAZZI (CANADA) Inc, Mississauga, Canada	CAD	5
100%	CARLO GAVAZZI AUTOMATION (KUNSHAN) Co Ltd, Kunshan, China	CNY	7 484
100%	CARLO GAVAZZI HANDEL A/S, Hadsten, Denmark	DKK	5 000
100%	CARLO GAVAZZI INDUSTRI A/S, Hadsten, Denmark	DKK	10 000
100%	CARLO GAVAZZI INDUSTRI KAUNAS UAB, Kaunas, Lithuania	EUR	10
100%	CARLO GAVAZZI OY AB, Espoo, Finland	EUR	50
100%	CARLO GAVAZZI Sàrl, Roissy, France	EUR	274
100%	CARLO GAVAZZI GmbH, Darmstadt, Germany	EUR	500
100%	CARLO GAVAZZI UK Ltd, Frimley, Great Britain	GBP	100
100%	CARLO GAVAZZI SpA, Lainate, Italy	EUR	2 300
100%	CARLO GAVAZZI AUTOMATION SpA, Lainate, Italy	EUR	7 180
100%	CARLO GAVAZZI LOGISTICS SpA, Lainate, Italy	EUR	1 500
100%	CARLO GAVAZZI CONTROLS SpA, Belluno, Italy	EUR	916
100%	CARLO GAVAZZI AUTOMATION (M) Sdn Bhd, Petaling Jaya, Malaysia	MYR	730
100%	CARLO GAVAZZI Ltd, Zejtun, Malta	EUR	1 048
100%	CARLO GAVAZZI BV, Beverwijk, Netherlands	EUR	136
100%	CARLO GAVAZZI AS, Porsgrunn, Norway	NOK	1 000
100%	CARLO GAVAZZI UNIPESSOAL Lda, Lisbon, Portugal	EUR	25
100%	CARLO GAVAZZI AUTOMATION SINGAPORE Pte Ltd, Singapore	USD	358
100%	CARLO GAVAZZI AUTOMATION (CHINA) Co Ltd, Shenzhen, China	CNY	1 735
100%	CARLO GAVAZZI AUTOMATION HONG KONG Ltd, Hong Kong	HKD	50
100%	CARLO GAVAZZI SA, Leioa, Spain	EUR	451
100%	CARLO GAVAZZI AB, Karlstad, Sweden	SEK	800
100%	CARLO GAVAZZI AG, Steinhausen, Switzerland	CHF	200
100%	CARLO GAVAZZI Inc, Buffalo Grove, USA	USD	5
1%	CARLO GAVAZZI Mexico SA de CV, Naucalpan de Juarez, Mexico	MXN	1 328
99%	CARLO GAVAZZI Mexico SA de CV, Naucalpan de Juarez, Mexico	MXN	1 328
100%	CARLO GAVAZZI Automação Ltda, Sao Paulo, Brazil	BRL	10 163
100%	CARLO GAVAZZI SERVICES AG, Steinhausen, Switzerland	CHF	500

There were no major changes in principal subsidiaries held by the Group during the year ended March 31, 2023.

In all cases, the voting rights in the subsidiaries are the same as the percentages of shares held.



# Report of the statutory auditor

# to the General Meeting of Carlo Gavazzi Holding AG

#### Steinhausen

#### Report on the audit of the consolidated financial statements

#### Opinion

We have audited the consolidated financial statements of Carlo Gavazzi Holding AG and its subsidiaries (the Group), which comprise the statement of comprehensive income for the year ended 31 March 2023, the balance sheet as at 31 March 2023, the statement of changes in equity and the statement of cash flows for the year then ended, and notes to the consolidated financial statements, including a summary of significant accounting and valuation policies.

In our opinion, the consolidated financial statements (pages 46 to 78) give a true and fair view of the consolidated financial position of the Group as at 31 March 2023 and its consolidated financial performance and its consolidated cash flows for the year then ended in accordance with International Financial Reporting Standards (IFRS) and comply with Swiss law.

#### Basis for opinion

We conducted our audit in accordance with Swiss law, International Standards on Auditing (ISAs) and Swiss Standards on Auditing (SA-CH). Our responsibilities under those provisions and standards are further described in the 'Auditor's responsibilities for the audit of the consolidated financial statements' section of our report. We are independent of the Group in accordance with the provisions of Swiss law and the requirements of the Swiss audit profession, as well as the International Code of Ethics for Professional Accountants (including International Independence Standards) issued by the International Ethics Standards Board for Accountants (IESBA Code), and we have fulfilled our other ethical responsibilities in accordance with these requirements.

We believe that the audit evidence we have obtained is sufficient and appropriate to provide a basis for our opinion.

#### Our audit approach

# Materiality Audit scope Key audit matters

Overall Group materiality: CHF 1'250'000

We concluded full scope audit work at 23 reporting units in 18 countries. Our audit scope addressed 84% of the Group's revenue and 86% of the Group's assets.

As key audit matter the following area of focus has been identified:

Valuation of inventory

PricewaterhouseCoopers AG, Dammstrasse 21, Postfach, 6302 Zug, Switzerland Telefon: +41 58 792 68 00, www.pwc.ch

#### Materiality

The scope of our audit was influenced by our application of materiality. Our audit opinion aims to provide reasonable assurance that the consolidated financial statements are free from material misstatement. Misstatements may arise due to fraud or error. They are considered material if, individually or in aggregate, they could reasonably be expected to influence the economic decisions of users taken on the basis of the consolidated financial statements.

Based on our professional judgement, we determined certain quantitative thresholds for materiality, including the overall Group materiality for the consolidated financial statements as a whole as set out in the table below. These, together with qualitative considerations, helped us to determine the scope of our audit and the nature, timing and extent of our audit procedures and to evaluate the effect of misstatements, both individually and in aggregate, on the consolidated financial statements as a whole.

Overall Group materiality	CHF 1'250'000
Benchmark applied	Revenue from sale of goods
Rationale for the materiality benchmark applied	We chose revenue from sale of goods as the benchmark given the volatility of the results in the past years and because, in our view, it is a reasonable and generally accepted benchmark.

We agreed with the Audit Committee that we would report to them misstatements above CHF 62'500 identified during our audit as well as any misstatements below that amount which, in our view, warranted reporting for qualitative reasons.

#### Audit scope

We tailored the scope of our audit in order to perform sufficient work to enable us to provide an opinion on the consolidated financial statements as a whole, taking into account the structure of the Group, the accounting processes and controls, and the industry in which the Group operates.

The audit strategy for the audit of the consolidated financial statements was determined taking into account the work performed by the Group auditor and the component auditors. As a significant sub-consolidation was audited by a PwC component team, we ensured that, as Group auditor, we were sufficiently involved in the audit to assess whether sufficient appropriate audit evidence was obtained from the work of the component auditor to provide a basis for our opinion. The involvement of the Group auditor included meetings with PwC Italy, an investigation of the risk analysis and discussions with the PwC component audit team about work performed for significant audit areas at the sub-consolidation level.

#### Key audit matters

Key audit matters are those matters that, in our professional judgement, were of most significance in our audit of the consolidated financial statements of the current period. These matters were addressed in the context of our audit of the consolidated financial statements as a whole, and in forming our opinion thereon, and we do not provide a separate opinion on these matters.

#### Valuation of inventory

Key audit matter	How our audit addressed the key audit matter
The valuation of inventory is considered a key audit matter due to the size of inventory but also the nature of the judgements made by management when assessing the level of provision for write-downs.	In assessing the reasonableness of the provision for write- downs, we performed the following audit procedures:
We refer to page 50 (material accounting and valuation policies, note 2.9 Inventories) and page 67 (note 13 Inventories).	<ul> <li>We gained an understanding of management's processes and tested the identified key controls associated with inventory.</li> </ul>

# We assessed the appropriateness of the methodology used to calculate the provision held against inventory.

- We assessed the reasonableness of management's assumptions and verified the model for mathematical accuracy.
- We tested that the inventory values do not exceed the net realisable value by selecting samples and comparing the actual sales value less selling costs to the value held in inventory.

On the basis of the procedures we performed, we concluded that the assumptions made and the judgements applied in relation to the provision for write-downs were reasonable.

#### Other information

The Board of Directors is responsible for the other information. The other information comprises the information included in the annual report, but does not include the financial statements, the consolidated financial statements and our auditor's reports thereon.

Our opinion on the consolidated financial statements does not cover the other information and we do not express any form of assurance conclusion thereon.

In connection with our audit of the consolidated financial statements, our responsibility is to read the other information and, in doing so, consider whether the other information is materially inconsistent with the consolidated financial statements or our knowledge obtained in the audit, or otherwise appears to be materially misstated.

If, based on the work we have performed, we conclude that there is a material misstatement of this other information, we are required to report that fact. We have nothing to report in this regard.

#### Board of Directors' responsibilities for the consolidated financial statements

The Board of Directors is responsible for the preparation of the consolidated financial statements, which give a true and fair view in accordance with IFRS and the provisions of Swiss law, and for such internal control as the Board of Directors determines is necessary to enable the preparation of consolidated financial statements that are free from material misstatement, whether due to fraud or error.

In preparing the consolidated financial statements, the Board of Directors is responsible for assessing the Group's ability to continue as a going concern, disclosing, as applicable, matters related to going concern and using the going concern basis of accounting unless the Board of Directors either intends to liquidate the Group or to cease operations, or has no realistic alternative but to do so.

#### Auditor's responsibilities for the audit of the consolidated financial statements

Our objectives are to obtain reasonable assurance about whether the consolidated financial statements as a whole are free from material misstatement, whether due to fraud or error, and to issue an auditor's report that includes our opinion. Reasonable assurance is a high level of assurance, but is not a guarantee that an audit conducted in accordance with Swiss law, ISAs and SA-CH will always detect a material misstatement when it exists. Misstatements can arise from fraud or error and are considered material if, individually or in the aggregate, they could reasonably be expected to influence the economic decisions of users taken on the basis of these consolidated financial statements.

A further description of our responsibilities for the audit of the consolidated financial statements is located on EXPERTsuisse's website: http://www.expertsuisse.ch/en/audit-report. This description forms an integral part of our report.

#### Report on other legal and regulatory requirements

In accordance with article 728a paragraph 1 item 3 CO and PS-CH 890, we confirm that an internal control system exists which has been designed for the preparation of the consolidated financial statements according to the instructions of the Board of Directors.

We recommend that the consolidated financial statements submitted to you be approved.

PricewaterhouseCoopers AG

Thomas III

Licensed audit expert Auditor in charge

Zug, 21 June 2023

Daniel Wyss

Licensed audit expert



# Financial Statements

for the years ended March 31, 2023 and 2022

#### Statements of Income

for the years ended March 31

(in CHF 1 000)	Notes	2023	2022
Income			
Dividend income		9 234	10 075
Interest income - subsidiaries		21	-
Total income		9 255	10 075
Expenses			
Personnel expense	6	(1 139)	[434]
Other operating expense		(69)	(65)
Bank fees		(56)	(120)
Expense recharge - subsidiaries		(350)	-
Provision for investments		-	(5 000)
Total expenses		(1 614)	(5 619)
Profit before taxes		7 641	4 456
Direct taxes		(9)	(31)
Profit for the year		7 632	4 425

See notes to financial statements.

#### **Balance Sheets**

at March 31

(in CHF 1 000)	Notes	2023	2022
Assets			
Current assets			
Cash and cash equivalents		5 274	13 411
Fixed deposits		14 000	-
Other accounts receivable - subsidiaries		3 350	9 921
Total current assets		22 624	23 332
Non-current assets			
Investments in subsidiaries	2	35 636	35 636
Total non-current assets		35 636	35 636
Total assets		58 260	58 968
Liabilities and shareholders' equity			
Current liabilities			
Other short-term liabilities - third parties		-	18
Provisions - taxes		12	12
Accrued expenses		697	490
Total current liabilities		709	520
Total liabilities		709	520
Shareholders' equity	0./	10.774	10.//1
Share capital	3, 4	10 661	10 661
Legal capital reserves		38	38
Reserves from capital contributions  Statutory retained earnings		2 150	2 150
Voluntary retained earnings		2 130	2 130
Free reserves		36 000	36 000
Available earnings - profit brought forward		1 070	5 174
Available earnings - profit for the year		7 632	4 425
Total shareholders' equity		57 551	58 448
Total Shareholders equity		37 331	30 440

See notes to financial statements.

### Statements of Changes in Available Earnings and Reserves

#### (in CHF 1 000)

Balance March 31, 2021	4 866
Transfer from free reserves	8 837
Dividend paid	(8 529)
Profit for the year 2021/22	4 425
Balance March 31, 2022	9 599
Dividend paid	(8 529)
Profit for the year 2022/23	7 632
Balance March 31, 2023	8 702

#### Proposal of the Board of Directors for 2022/23 regarding transfer of free reserves

Transfer from free reserves to available earnings	36 000
To be carried forward	-
Free reserves per balance sheet	36 000

#### Proposal of the Board of Directors for 2022/23 regarding appropriation of available earnings

#### Distribution of dividend

Available earnings per balance sheet	8 702
To be carried forward	174
- 390 710 bearer shares at CHF 12.00 per share	4 688
- 1 600 000 registered shares at CHF 2.40 per share	3 840

#### Notes to the Financial Statements

for the years ended March 31

All amounts are in CHF 1 000 unless otherwise stated.

#### 1. General principles

These financial statements have been prepared according to the Swiss Law on Accounting and Financial Reporting (Title 32 of the Swiss Code of Obligations).

#### 2. Investments

Details of the subsidiaries held by Carlo Gavazzi Holding AG and major changes during the year are included in note 27 to the Consolidated Financial Statements. Investments in subsidiaries are recorded at cost value at the time of recognition. Investments are valued individually unless they are grouped together because of their similarity as members of a group for valuation. The investments are valued by comparing the carrying value with the net equity of the subsidiary and when required, a provision is made.

#### 3. Share capital

The Company's share capital is divided into registered shares of CHF 3.00 each and bearer shares of CHF 15.00 each. Each share carries one vote. The registered share capital amounts to CHF 4 800 divided into 1 600 000 registered shares of CHF 3.00 each (2022: 1 600 000 of CHF 3.00 each). The paid-in bearer share capital amounts to CHF 5 861 divided into 390 710 bearer shares of CHF 15.00 each (2022: 390 710 of CHF 15.00 each). There are no restrictions in the Company's statutes concerning the registration of registered shares. Under Swiss law, a company can hold up to a maximum of 10% of its own shares. All shares are entitled to receive dividends.

# 4. Significant shareholders and their shareholdings

This note has been prepared in accordance with the requirements of article 663c of the Swiss Code of Obligations (SCO).

#### Shareholdings of members of the Board of Directors

at March 31, 2023	Daniel Hirschi Chairman	Stefano Premoli Trov Vice-Chairn		Federico Foglia Member	Yolanta de Cacqueray Member		Total
Number of bearer shares	_		-	911	-		911
In percentage of share capita	al –		-	0.13	-		0.13
In percentage of voting righ	ts –		-	0.04	-		0.04
Value of shares (in CHF 1 000	0) -		-	282	-		282
at March 31, 2022		Valeria Gavazzi Chairman	Stefan	o Premoli Trovati Vice-Chairman	Federico Foglia Member	Daniel Hirschi Member	Total
Number of bearer shares		*		_	911	-	911
In percentage of share capita	al	*		_	0.13	-	0.13
In percentage of voting righ	ts	*		-	0.04	-	0.04
Value of shares (in CHF 1 00	0)	*		_	254	=	254

89

#### Notes to the Financial Statements

(\*) At March 31, 2023 and 2022, Valeria Gavazzi, Chairman, personally owned nil bearer shares and nil registered shares. In addition, Valeria Gavazzi indirectly controls 1 469 350 registered shares and 834 bearer shares with 41.47% of the share capital and 73.85% of the voting rights.

In addition, at March 31, 2023 and 2022, the mother, Uberta Gavazzi, Zug, owned 94 000 registered shares and 4 495 bearer shares (corresponding to 3.28% of the share capital and 4.95% of the voting rights). Uberta Gavazzi passed away on April 6, 2023 and her shares are currently controlled by Stefano Premoli Trovati, the Executor of her estate.

Apart from these shareholders, there are no other major shareholders known to the Company holding more than 3% of the voting rights.

Federico Foglia will inherit an additional 135 bearer shares from the estate of his late father, however, the estate has not yet been distributed.

Shareholdings of members of Group Management At March 31, 2023 and 2022, the members of Group Management held no shares in the Company.

#### 5. Securities, guarantees and pledges

Guarantees issued in favor of subsidiary companies and affiliates amounted to CHF 1 425 (2022: CHF 1 460).

The Company is a member of a VAT group and is therefore jointly and severably liable for the payment of the VAT liabilities of the other members of the Swiss VAT group.

#### 6. Full-time equivalents and personnel expense

The Company has no employees. The personnel expense includes the compensation of the Board of Directors.

#### 7. Events after the balance sheet date

There were no events subsequent to the balance sheet date that require adjustment to or disclosure in the financial statements.

# Report of the statutory auditor

#### to the General Meeting of Carlo Gavazzi Holding AG

#### Steinhausen

#### Report on the audit of the financial statements

#### Opinion

We have audited the financial statements of Carlo Gavazzi Holding AG (the Company), which comprise the statement of income, the balance sheet as at 31 March 2023 and notes for the year then ended, including a summary of significant accounting policies.

In our opinion, the financial statements (pages 86 to 90) as at 31 March 2023 comply with Swiss law and the Company's articles of incorporation.

#### Basis for opinion

We conducted our audit in accordance with Swiss law and Swiss Standards on Auditing (SA-CH). Our responsibilities under those provisions and standards are further described in the 'Auditor's responsibilities for the audit of the financial statements' section of our report. We are independent of the Company in accordance with the provisions of Swiss law and the requirements of the Swiss audit profession, and we have fulfilled our other ethical responsibilities in accordance with these requirements.

We believe that the audit evidence we have obtained is sufficient and appropriate to provide a basis for our opinion.

#### Our audit approach

#### Materiality

The scope of our audit was influenced by our application of materiality. Our audit opinion aims to provide reasonable assurance that the financial statements are free from material misstatement. Misstatements may arise due to fraud or error. They are considered material if, individually or in aggregate, they could reasonably be expected to influence the economic decisions of users taken on the basis of the financial statements.

Based on our professional judgement, we determined certain quantitative thresholds for materiality, including the overall materiality for the financial statements as a whole as set out in the table below. These, together with qualitative considerations, helped us to determine the scope of our audit and the nature, timing and extent of our audit procedures and to evaluate the effect of misstatements, both individually and in aggregate, on the financial statements as a whole.

Overall materiality	CHF 290'000
Benchmark applied	Net assets
Rationale for the materiality benchmark applied	We chose net assets as the benchmark because, in our view, it is the bench- mark against which the performance of the entity is most commonly measured and is a generally accepted benchmark.

We agreed with the Audit Committee that we would report to them misstatements above CHF 15'000 identified during our audit as well as any misstatements below that amount which, in our view, warranted reporting for qualitative reasons.

PricewaterhouseCoopers AG, Dammstrasse 21, Postfach, 6302 Zug, Switzerland Telefon: +41 58 792 68 00, www.pwc.ch

PricewaterhouseCoopers AG is a member of the global PricewaterhouseCoopers network of firms, each of which is a separate and independent legal entity

#### Audit scope

We designed our audit by determining materiality and assessing the risks of material misstatement in the financial statements. In particular, we considered where subjective judgements were made; for example, in respect of significant accounting estimates that involved making assumptions and considering future events that are inherently uncertain. As in all of our audits, we also addressed the risk of management override of internal controls, including among other matters consideration of whether there was evidence of bias that represented a risk of material misstatement due to fraud.

We tailored the scope of our audit in order to perform sufficient work to enable us to provide an opinion on the financial statements as a whole, taking into account the structure of the Company, the accounting processes and controls, and the industry in which the Company operates.

#### Key audit matters

We have determined that there are no key audit matters to communicate in our report.

#### Other information

The Board of Directors is responsible for the other information. The other information comprises the information included in the annual report, but does not include the financial statements, the remuneration report and our auditor's reports thereon.

Our opinion on the financial statements does not cover the other information and we do not express any form of assurance conclusion thereon.

In connection with our audit of the financial statements, our responsibility is to read the other information and, in doing so, consider whether the other information is materially inconsistent with the financial statements or our knowledge obtained in the audit, or otherwise appears to be materially misstated.

If, based on the work we have performed, we conclude that there is a material misstatement of this other information, we are required to report that fact. We have nothing to report in this regard.

#### Board of Directors' responsibilities for the financial statements

The Board of Directors is responsible for the preparation of the financial statements in accordance with the provisions of Swiss law and the Company's articles of incorporation, and for such internal control as the Board of Directors determines is necessary to enable the preparation of financial statements that are free from material misstatement, whether due to fraud or error.

In preparing the financial statements, the Board of Directors is responsible for assessing the Company's ability to continue as a going concern, disclosing, as applicable, matters related to going concern and using the going concern basis of accounting unless the Board of Directors either intends to liquidate the Company or to cease operations, or has no realistic alternative but to do so.

#### Auditor's responsibilities for the audit of the financial statements

Our objectives are to obtain reasonable assurance about whether the financial statements as a whole are free from material misstatement, whether due to fraud or error, and to issue an auditor's report that includes our opinion. Reasonable assurance is a high level of assurance, but is not a guarantee that an audit conducted in accordance with Swiss law and SA-CH will always detect a material misstatement when it exists. Misstatements can arise from fraud or error and are considered material if, individually or in the aggregate, they could reasonably be expected to influence the economic decisions of users taken on the basis of these financial statements.

A further description of our responsibilities for the audit of the financial statements is located on EXPERTsuisse's website; http://www.expertsuisse.ch/en/audit-report. This description forms an integral part of our report.

#### Report on other legal and regulatory requirements

In accordance with article 728a paragraph 1 item 3 CO and PS-CH 890, we confirm that an internal control system exists which has been designed for the preparation of the financial statements according to the instructions of the Board of Directors.

We further confirm that the proposed appropriation of available earnings and reserves complies with Swiss law and the Company's articles of incorporation. We recommend that the financial statements submitted to you be approved.

PricewaterhouseCoopers AG

Thomas Illi

Licensed audit expert Auditor in charge

Zug, 21 June 2023

aniel Wyss

Licensed audit expert



# **Group Companies**

#### Group

Headquarters			
Switzerland	CARLO GAVAZZI HOLDING AG	+41 41 747 45 25	gavazzi@carlogavazzi.ch
Automation Con	nponents		
Headquarters			
Italy	CARLO GAVAZZI AUTOMATION SPA	+39 02 931 761	info@gavazziautomation.com
Sourcing Compa	nies		
China	CARLO GAVAZZI AUTOMATION (KUNSHAN) CO LTD	+86 512 5763 9310	cgak@carlogavazzi.cn
Italy	CARLO GAVAZZI CONTROLS SPA	+39 0437 35 58 11	controls@gavazziacbu.it
Lithuania	CARLO GAVAZZI INDUSTRI KAUNAS UAB	+370 37 32 82 27	info@gavazzi.lt
Malta	CARLO GAVAZZI LTD	+356 2 360 1100	gavazzi@carlogavazzi.com.mt
National Sales (	Companies		
Austria	CARLO GAVAZZI GMBH	+43 1 888 4112	office@carlogavazzi.at
Belgium	CARLO GAVAZZI NV/SA	+32 2 257 41 20	sales@carlogavazzi.be
Brazil	CARLO GAVAZZI AUTOMAÇÃO LTDA	+55 11 3052 0832	info@carlogavazzi.com.br
 Canada	CARLO GAVAZZI (CANADA) INC	+1 905 542 0979	gavazzi@carlogavazzi.com
 China	CARLO GAVAZZI AUTOMATION (CHINA) CO LTD	+86 755 8369 9500	sales@carlogavazzi.cn
 Denmark	CARLO GAVAZZI HANDEL A/S	+45 89 60 61 00	handel@gavazzi.dk
Finland	CARLO GAVAZZI OY AB	+358 9 756 2000	myynti@gavazzi.fi
France	CARLO GAVAZZI SARL	+33 1 49 38 98 60	french.team@carlogavazzi.fr
Germany	CARLO GAVAZZI GMBH	+49 6151 81000	info@gavazzi.de
Great Britain	CARLO GAVAZZI UK LTD	+44 1276 854110	sales@carlogavazzi.co.uk
Hong Kong	CARLO GAVAZZI AUTOMATION HONG KONG LTD	+852 2626 1332	info@carlogavazzi.hk
Italy	CARLO GAVAZZI SPA	+39 02 9317 61	info@gavazziacbu.it
Malaysia	CARLO GAVAZZI AUTOMATION (M) SDN BHD	+60 3 7842 7299	info@gavazzi-asia.com
Mexico	CARLO GAVAZZI MEXICO SA de CV	+52 55 5373 7042	mexicosales@carlogavazzi.com
Netherlands	CARLO GAVAZZI BV	+31 251 22 93 45	info@carlogavazzi.nl
Norway	CARLO GAVAZZI AS	+47 35 93 08 00	post@gavazzi.no
Portugal	CARLO GAVAZZI UNIPESSOAL LDA	+351 21 361 7060	carlogavazzi@carlogavazzi.pt
Singapore	CARLO GAVAZZI AUTOMATION SINGAPORE PTE LTD	+65 6746 6990	info@carlogavazzi.com.sg
Spain	CARLO GAVAZZI SA	+34 94 480 40 37	gavazzil@gavazzi.es
Sweden	CARLO GAVAZZI AB	+46 54 85 11 25	info@carlogavazzi.se
Switzerland	CARLO GAVAZZI AG	+41 41 747 45 35	info@carlogavazzi.ch
USA	CARLO GAVAZZI INC	+1 847 465 6100	sales@carlogavazzi.com

#### Publisher

Carlo Gavazzi Holding AG Sumpfstrasse 3 CH-6312 Steinhausen, Switzerland www.carlogavazzi.com

#### Layout and typesetting

gabrielabeutter gmbh, Uetikon am See, Switzerland www.gabrielabeutter.ch

#### Print

Kalt Medien AG, Zug, Switzerland www.kalt.ch

#### Portraits

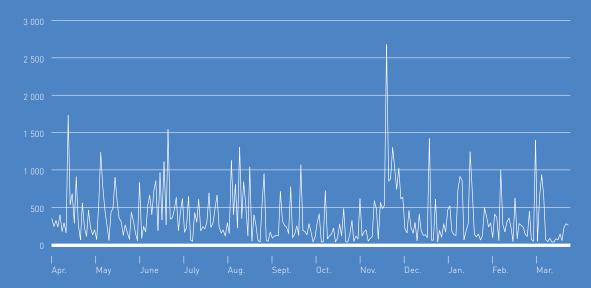
Foto & Grafik - Peter Hofstetter, Hünenberg, Switzerland www.peterhofstetter.com

#### Information for Investors

Share price 1.4.2022-31.3.2023 (CHF)



Share volume 1.4.2022-31.3.2023 (Number)



Share price 1.4.2018-31.3.2023 (CHF)



- CARLO GAVAZZI BEARER SHARE (NOT ADJUSTED FOR DIVIDENDS)
- SPI EXTRA™ (REBASED. NOT ADJUSTED FOR DIVIDENDS)

#### **Information for Investors**

		2022/23	2021/22	2020/21	2019/20	2018/19
Registered shares						
Nominal value CHF 3						
Shares issued	Number	1 600 000	1 600 000	1 600 000	1 600 000	1 600 000
Share of capital	%	45.0	45.0	45.0	45.0	45.0
Share of voting rights	%	80.4	80.4	80.4	80.4	80.4
Share price	The registered s	shares are not trac	ded on the SIX Sw	riss Exchange.		
Bearer shares						
Nominal value CHF 15						
Shares issued	 Number	390 710	 390 710	 390 710	 390 710	390 710
Share of capital	%	55.0	55.0	55.0	55.0	55.0
Share of voting rights		19.6	19.6	19.6	19.6	19.6
Share price as of March 31	CHF	310	279	193	204	255
Share price - high	CHF	320		204		358
Share price - low	CHF	256	193	146	170	229
Average daily volume	Number	342	717	493	439	271
P/E Ratio	Factor	7.8	9.0		24.0	16.9
Basic earnings per share	 CHF	39.7	31.0	17.0	 8.5	15.1
Book value per share	 CHF	186	163	149	127	137
Stock market capitalization	CHF 1 000	220 320	198 288	137 167	144 985	181 231
- in percentage of revenue		105.1	108.1	92.6	97.6	116.9
- in percentage of equity		167.0	170.6	129.1	160.6	185.9
Dividend per share (ordinary)	CHF	12*	12	12		12.0
- dividend yield		3.9*				
- total pay-out	CHF 1 000	8 529*	8 529	8 529		8 529
- pay-out ratio		30.2*				79.6

#### \*Proposal of the Board of Directors

Restriction of voting rights
There are no limits on registration of voting rights.

#### Financial calendar

Shareholders' meeting 2022/23: Interim report 2023/24:





# CARLO GAVAZZI

CARLO GAVAZZI HOLDING AG Sumpfstrasse 3 CH-6312 Steinhausen, Switzerland Phone: +41 41 747 45 25 Internet: www.carlogavazzi.com E-Mail: gavazzi@carlogavazzi.ch